







GENERAL INFORMATION

STANDARDS, 2020 NATIONAL ELECTRICAL CODE®

Applications: Steel Boxes

RACO[®] high-quality steel boxes:

- Are used in branch circuit wiring
- Accommodate wiring devices, such as switches and receptacles
- Most may also serve as fixture supports
- Provide excellent protection for wiring
- system or devices · Must be closed with a cover, light fixture canopy or wallplate
- · Permit access to conductors for maintenance
- Allow for branch circuit runs
- Provide two-hour fire rating for 4x4 or smaller wall opening

Product Features: Outlet Boxes for Fixture or Fan Support

These high-quality boxes:

- Are listed to support lighting fixture canopies or fans
- Feature oversized #10 screws to provide strength and rigidity

Product Features: TKO® Knockouts

- TKO[®] knockouts offer greater flexibility with RACO® combination 1/2" and 3/4" knockout
- Stock just one product instead of two or three
- One product for the installer to carry

TKO Provides Reliable Grounding Path

- Independent tests conducted by UL prove that the TKO passes the same high-current fault test used to test grounding bushings and ground lugs
- RACO[®] TKO knockout is UL Listed, providing bonding without the use of bonding jumpers
- Suitable for bonding without any additional bonding means around concentric (or eccentric, TKO) knockouts where used in circuits above or below 250V
- This knockout does not impair the electrical connection to ground

Most Raco[®] Boxes Have At Least One Compliances Tapped #10-32 Grounding Hole

 The products that do not have a grounding screw hole are: plenum boxes catalog numbers 226 and 239

Product Features: Combination Screw Heads

- · Cover and clamp screws have combination slotted/Phillips heads
- Self-tapping screws provide for 100% thread engagement

Metallic Boxes: Fire Resistance Rating Wall Penetrations*

Listed single and double gang metallic outlet and switch boxes with metallic or nonmetallic cover plates, also metallic 4x4 and octagon boxes may be used in bearing and non-bearing wood stud and steel stud walls, and floor-ceiling and roof-ceiling assemblies with ratings not exceeding two hours.

The surface area of individual metallic outlet or switch boxes shall not exceed 16 square inches through a fire rated wall. The aggregate surface area of the boxes shall not exceed 100 square inches per 100 square feet. Boxes located on opposite sides of walls or partitions shall be separated by a horizontal distance of 24 inches.

The metallic outlet or switch boxes shall be securely fastened to the studs, and the opening in the wallboard facing shall be cut so that the clearance between the box and the wallboard does not exceed 1/8 inch.

* Reference: Fire Resistance Ratings ANSI/UL 263, Sec. III-6.

Standard Materials: Steel Covers, Outlet and Standard Switch Boxes

- Steel boxes and covers are made of .0625 inch thick pre-galvanized sheet steel
- Handy Box covers are made of .030 inch thick galvanized sheet steel

RACO[®] steel boxes and covers generally carry the following compliance ratings. Check specific catalog pages for individual compliances.

- UL Listed Standard 514-A, file E195978 ("QCIT" Category)
- · Boxes and covers are listed for their Electrical Applications (electrical codes), UL **Electrical Construction Equipment Online** Directory (electrical codes).
- Boxes are listed for Fire Resistance Directory, including the Two-Hour Fire Rating, (building codes) UL Orange Book
- UL Classified Standard UL263 file R16536, CEYY, QBWY
- CSA Certified C22.2 #18, CSA File LR-1082
- ANSI/NEMA OS1
- Federal Manufacturer's number 28488

For installation guidelines and to learn more about RACO® products, visit the NEMA website at http://www.nema.org.

The National Electrical Manufacturers Association (NEMA) website is a valuable electrical resource providing the information you need - quickly.

Wiring Capacity: Steel Outlet and Switch Boxes; Cubic Inches

Maximum Number of Conductors or Minimum Size Box Required – National Electrical Code Article 314.16 (A and B) also table 314.16(A)

The purpose of NEC[®] Article 314.16 is to determine the maximum conductor count or the minimum box size required for an application. It also may be used to determine how many other conductors may be added without exceeding the Code-prescribed limit.

GENERAL INFORMATION

STANDARDS, 2020 NATIONAL ELECTRICAL CODE®

Most applications have determined the number of conductors. The question that then remains is the smallest (minimum) size box that is permitted. The rules of Article 314.16 are to be used to determine the Code-recognized limit.

Selection of an outlet or junction box for use in an electrical circuit work must take into consideration the maximum number of wires permitted in the box. Safe electrical practice demands that wires not be jammed into boxes because of the possibility of nicks, abrasions or other damage to the insulating material, creating the potential for ground faults or short circuits.

Article 314 – Boxes and Fittings

NEC[®] 314.16 (A and B) also table 314.16(A). Number of Conductors in Outlet, Device, and Junction Boxes, and Conduit Bodies.

Boxes shall be of sufficient size to provide free space for all enclosed conductors. In no case shall the volume of the box, as calculated in (a) below, be less than the fill calculation as calculated in (b) below. The minimum volume for conduit bodies shall be as calculated in (c) below.

The provisions of this section shall not apply to terminal housings supplied with motors. See Section 430.12.

Boxes and conduit bodies enclosing conductors, size #4 or larger, shall also comply with the provisions of Section 314-28.

(a) Box Volume Calculations. The volume of a wiring enclosure (box) shall be the total volume of the assembled sections, and, where used, the space provided by plaster rings, domed covers, extension rings, etc., that are marked

with their volume in cubic inches or are made from boxes the dimensions of which are listed in Table 314.16(A).

(1) Standard Boxes. The volume of standard boxes that are not marked with a cubic inch capacity shall be as given in *Table 314.16(A).

(2) Other Boxes. Boxes 100 cubic inches (1,640 cu. cm3.) or less, other than those described in table, and nonmetallic boxes shall be durably and legibly marked by the manufacturer with their cubic inch capacity. Boxes described in table that have a larger cubic inch capacity than is designated in the table shall be permitted to have their cubic inch capacity marked as required by this section.

(b) Box Fill Calculations. The volumes in paragraphs (1) through (5) below, as applicable, shall be added together. No allowance shall be required for small fittings such as locknuts and bushings.

(1) Conductor Fill. Each conductor that originates outside the box and terminates or is spliced within the box shall be counted once, and each conductor that passes through the box without splice or termination shall be counted once. The conductor fill, in cubic inches, shall be computed using Table 314.16(B)(1). A conductor, no part of which leaves the box, shall not be counted.

Exception: Where an equipment grounding conductor or not over four fixture wires smaller than #14, or both, enter a box, from a domed fixture or similar canopy and terminate within that box, it shall be permitted to omit these conductors from the calculations. (2) Clamp Fill. Where one or more internal cable clamps, whether factory or field supplied, are present in the box, a single volume allowance in accordance with NEC[®] 314.16(B)
(2) shall be made based on the largest conductor present in the box. No allowance shall be required for a cable connector with this clamping mechanism outside the box.

(3) Support Fittings Fill. Where one or more fixture studs or hickeys are present in the box, a single volume allowance in accordance with NEC[®] 314.16(B)(3) shall be made for each type of fitting based on the largest conductor present in the box.

(4) Device or Equipment Fill. For each yoke or strap containing one or more devices or equipment, a double volume allowance in accordance with NEC® 314.16(B)(4) shall be made for each yoke or strap based on the largest conductor connected to a device(s) or equipment supported by that yoke or strap.

(5) Equipment Grounding Conductor Fill. Where one or more equipment grounding conductor(s) enter(s) a box, a single volume allow-ance in accordance with Table 314.16B shall be made based on the largest equipment grounding conductor present in the box. Where an additional set of equipment grounding conductors, as permitted by NEC® 314.16(B) (5) are present in the box, an additional volume allowance shall be made based on the largest equipment grounding conductor in the additional set.

National Electric Code® and NEC® is a registered Trademark of the National Fire Protection Association.



GENERAL INFORMATION

STANDARDS, 2020 NATIONAL ELECTRICAL CODE®

MOST OFTEN REQUESTED SECTIONS OF THE NATIONAL ELECTRICAL CODE®	HOW RACO [®] products help complete the installation
250.97 Method of Bonding Service Equipment — Bonding Jumpers. Bonding jumpers are <u>not</u> required for concentric and eccentric knockouts <u>if</u> they are listed.	This Section is used to ensure that there is ground continuity when a concentric or eccentric knockout incorporated in a box. A bonding jumper is not required when using any of the RACO° patented TKO knockout boxes.
314.27 (A) Boxes at Lighting Fixture Outlets. Boxes to support light fixtures must be listed for fixture support.	Device boxes use #6-32 screws to secure devices such as snap-switches and receptacles. They are not suitable for support of other than very lightweight lighting fixtures, such as some wall-bracket types.
314.27 (B) Floor Boxes. Boxes listed specifically for this application shall be used for receptacles located in the floor. Exception: Boxes located in elevated floors of show windows and similar locations where the authority having jurisdiction judges them free from physical damage, moisture and dirt.	Only boxes that are UL Listed for the application may be fastened into the floor. RAC0 $^{\circ}$ floor boxes are in Section A of this catalog.
314.27 (C) Boxes at Fan Outlets. Boxes at Ceiling-Suspended (Paddle) Fan Outlets. Outlet boxes or outlet box systems used as the sole support of a ceiling suspended (paddle) fan shall be listed, shall be marked by their manufacturer as suitable for this purpose, and shall not support ceiling-suspended (paddle) fans that weigh more than 32kg (70lb).	For any ceiling outlet that is intended to have a ceiling (paddle) fan installed, a UL Listed outlet box rated for ceiling fan support must be installed. RACO° offers a complete line of products designed for various applications and mounting needs.
314.16 (A)(3) Space for Conductors. Canopies and outlet boxes taken together shall provide adequate space so that fixture conductors and their connecting devices can be properly installed.	When calculating the minimum cubic inch requirements for an outlet box, the canopy may be included in the calculation at the discretion of the Authority Having Jurisdiction. If the canopy of the fixture/fan is marked with the cubic inch capacity, then the additional volume must be accepted by the Authority Having Jurisdiction.
314.27 (B) Maximum Luminaire Weight. Fixtures greater than 50 pounds cannot be supported by a fixture box unless additional independent support is provided.	All outlet boxes that are intended to be used with fixtures are tested in accordance with UL Standard 514A.
250.146 (A) Surface-Mounted Box. Where the box is mounted on the surface, direct metal-to-metal contact between the device yoke and the box or a contact yoke or device that complies with 250.146(B) shall be permitted to ground the receptacle to the box.	This new method provides better bonding for the cover. RACO flat corner covers and mud rings comply.

A4

GENERAL INFORMATION

STANDARDS, 2020 NATIONAL ELECTRICAL CODES®

MOST OFTEN REQUESTED ARTICLES OF THE 2020 National Electrical Code®	HOW RACO [®] products help complete the installation
800.133 Exception (A)(1)(d) Installation of Communications Wires, Cables and Equipment – Electric Light or Power Circuits. Communications conductors shall not be placed in any raceway, compartment, outlet box, junction box, or similar fitting with conductors or electric light or power circuits or Class 1 circuits.	When power and voice/data are brought to one enclosure, a means of dividing the wiring is required. Voltage barriers are available on the following box types: 4" and 4-11/16" square boxes, three- and four-gang switch boxes, masonry boxes, and gang boxes.
406.12, Tamper-resistant Receptacles. In all areas specified in 406.12(1) through 406.12(8), all 125 volt, 15 and 20 amp receptacles shall be listed tamper-resistant receptacles.	This is to prevent shocks ot small children that like to insert keys, paper clips, etc. into the receptacle slots.
314.24 (B) Depth of Boxes. Minimum depth of boxes for outlets, devices, and utilization equipment.	Boxes must be a minimum depth depending on their use and/or are required to have a minimum clearance behind the device or equipment of per 314.24 (B).



BOX SELECTION

CALCULATE THE MINIMUM SIZE BOX

NEC® 314.16 (A) and (B) describes the detailed way of counting wires, as well as clamps, fittings or devices (i.e., switches, receptacles, combination devices) - by establishing an equivalent conductor value for each. Those values are added together to get a total number of conductors. The minimum size box is the smallest one in Table 314.16(A) that can accommodate that number of conductors.

- 1. No matter how many ground wires come into a box, they only count as one conductor within the box.
- 2. Any wire 12 inches or less in length running unbroken through the box counts as one wire.
- 3. Each wire coming into a splice device (crimp or twist-on type) is counted as one wire.
- 4. Each wire coming into the box and connecting to a device counts as one wire of that size.

- 5. Fixture studs, cable clamps and hickeys are to be counted as one for each type of fitting. If a box contains two cable clamps, the total is only to be increased by one.
- 6. Where devices are mounted in the box, the total conductor count must be increased by two for each mounting strap.

Example #1: - Conduit Boxes: Supply power to a switch that will control a remote light with #14 conductors. Metal conduit and fittings will be used as the wire way. You must provide space for four conductors and one switch, totaling 6. Read across the line "Allowances" in the Box Fill table to column 6, then read down to the minimum cubic inches required for #14 conductor. This example requires a minimum of 12.0 cubic inches.

Example #2: - Cable Boxes:

This example will illustrate how the minimum size is determined for a box with cable clamps fed by two #12-2 nonmetallic sheathed cables and supplying a 15A duplex receptacle. After supplying the receptacle, the conductors are extended to other outlets.

Circuit conductors	4
Ground conductors	1
Cable clamps	1
Device (receptacle)	
Total	

Using the **Box Fill** table from the next page, read across the line "Allowances" to column 8. then down to the minimum cubic inches required for #12 conductor. This example requires a minimum of 18.0 cubic inches.



Conductor	Volume Per Conductor		ALLOWANCES								
Size (AWG)	cm ³ in. ³	6	7	8	9	10	11	12	13	14	
#18	24.6	1.50	9.00	10.50	12.00	13.50	15.00	16.50	18.00	19.50	21.00
#16	28.7	1.75	10.50	12.25	14.00	15.75	17.50	19.25	21.00	22.75	24.50
#14	32.8	2.00	12.00	14.00	16.00	18.00	20.00	22.00	24.00	26.00	28.00
#12	36.9	2.25	13.50	15.75	18.00	20.25	22.50	24.75	27.00	29.25	31.50
#10	41.0	2.50	15.00	17.50	20.00	22.50	25.00	27.50	30.00	32.50	35.00
#8	49.2	3.00	18.00	21.00	24.00	27.00	30.00	33.00	36.00	39.00	42.00
#6	81.9	5.00	30.00	35.00	40.00	45.00	50.00	55.00	60.00	65.00	70.00

BOX FILL —



Handy



4" Oct.

2-1/8" (Depth Inside) 1-1/2" (Depth Inside)



Switch













3-1/2" Rnd. Pan 4" Rnd. Pan 1/2" (Depth Inside) 1/2" (Depth Inside)



15.8

Switch 2-9/64" (Depth Outside)



1-1/2" (Depth Inside)



Handy

2-3/4" (Depth Outside) 1-7/8" (Depth Outside) 2-1/2" (Depth Outside)

Switch 2-3/4" (Depth Outside)



Switch

2-1/2" (Depth Outside)



- CLAMP TECHNICAL DATA -

CLAMD.			ΥΤΥΡΕ			
CLAMP Type	ARMORED	CABLE (BX)	METAL CLAD CABLE	INTERLOCKING (MCI)	NONMETALLIC	FLEXIBLE METAL
	STEEL	ALUMINUM	STEEL	ALUMINUM	SHEATHED CABLE	CONDUIT
"L" TYPE	—	_	_	—	#14-2 to #10-3 w/ground	—
"X" TYPE	#14-2 (.444 in outer diam.) to largest size to fit in clamp	#14-2 (.444 in outer diam.) to largest size to fit in clamp	.425 TO .600 outer diam.	.400 to .495 outer diam.	_	3/8" trade size
"#9" OR "AOL" Type	—				#14-2 w/ground	_
"Q" TYPE	—	_	_	—	#14-2 to #10-3 w/ground	—
"BN" TYPE	—		_	_	#14-2 w/ground or #12-2 w/ground	_
STAB-IT TYPE	.400 to .605 outer diam.	.400 to .605 outer diam.	.400 to .605 outer diam.	.400 to .605 outer diam.	_	3/8" trade size



BOX SELECTION

	BRACKET TECHNICAL DATA											
BRACKET TYPE	"A"	"В"	"D"	"FH"	"FM"	"FS"	"J"	"LB"	"MS"	"TS"	"W"	"H"or"M"
LENGTH (In.)	6-7/16"	1-61/64"	6-1/4"	6-61/64"	7-5/8"	6-61/64"	2-3/8"	1-31/32"	4-1/2"	7"	6-25/32"	3-1/8"
WIDTH	5/8"	2"	21/32"	1-9/16"	1-9/16"	1-9/16"	2-23/32"	3-3/64"	1-1/2"	1-1/16"	1-1/16"	7/8"
OFFSET				3/8"	3/8"	3/8"	1/4"			17/64"	1-5/16"	3/8"
FOR METAL	\checkmark		\checkmark		\checkmark	\checkmark			\checkmark	\checkmark	\checkmark	\checkmark
FOR WOOD	\checkmark	\checkmark	\checkmark	\checkmark	\checkmark	\checkmark	\checkmark	\checkmark		\checkmark	\checkmark	\checkmark



"A" Bracket Positions handy box against face and side of stud.





"I M si

"D" Bracket Mounts on flat side of stud.



"J" Bracket Spurs, slotted holes for toe-nailing. Gauging notches at 3/8" and 1/2".

BOX-LOC® "MS" Bracket

Positions box on either side of stud. BOX-LOC[®] (MS) Bracket Box is a snap to install. Place the bracket on the open side of the stud first. Slots in the bracket engage the lip of the stud and actually crimp it as you press the bracket on the stud. Barbed hooks dig into the flat side of the stud, quickly locking it into place.



Positions box away from side of stud to clear the trim molding of a door frame.



"B" Bracket Face mounts on front edge of wood stud. Use when space between studs is limited.

"UBS" Support

Universal Back Side support to

wall cavities 2-1/2" - 6" thick.

provide bracing on back of box for





"LB" Bracket

Face mounts on front edge of wood stud. Use when space between studs is limited. 5/8" offset to clear narrow door molding.



"TS" Bracket Side-mount bracket for octagon, square, switch and handy boxes. Gauging tabs and recessed nailing spurs.



"H" Bracket

"FM" Bracket

Mounts on flat side of stud.

Narrow bracket allows side-by-side mounting on stud. Positioning tabs locate box perfect distance from stud. V notch centers box. Dimples protect flush drywall installation.



"M" Bracket

Brackets on both/ opposite sides of box





Y "FS" Bracket Mounts on flat side of stud. Gauging tabs and recessed nailing spurs.



4" SQUARE BOXES - DRAWN WITH CONDUIT KO'S



185



190, 8190



191, 8191



192, 8192





		CUBIC	KNOC	KOUTS	CTD.	BAR			
CAT. #	DESCRIPTION	INCHES (CM ³)	SIDES Conduit	BOTTOM Conduit	STD. PKG.	CODE			
4" Square Box, 1-1/4" Deep – Drawn with Conduit KO's									
185	—	18.0 (295.0)	(10) 1/2"	(5) 1/2"	50				
4" Square Box, 1-1/2" Deep – Drawn with Conduit KO's									
190	Raised Ground	21.0 (344.1)	(12) 1/2"	(4) 1/2"	50				
8190	Raised Ground	21.0 (344.1)	(12) 1/2"	(4) 1/2"	50				
191	Raised Ground	21.0 (344.1)	(8) 3/4"	(1) 1/2", (3) 3/4"	50				
8191	Raised Ground	21.0 (344.1)	(8) 3/4"	(1) 1/2", (3) 3/4"	25				
192	Raised Ground	21.0 (344.1)	(8) 1/2", (4) 3/4"	(2) 1/2", (2) 3/4"	50				
8192	Raised Ground	21.0 (344.1)	(8) 1/2", (4) 3/4"	(2) 1/2", (2) 3/4"	50				
192SM	Raised Ground, 10" #12 Stranded Copper Pigtail	21.0 (344.1)	(8) 1/2" (4) 3/4"	(2) 1/2" (2) 3/4"	50				
4" Squ	are Thru-the-Wall Box, 1-1/2"	Deep – Dra	wn with Conduit K	'0's					
204	_	22.5 (368.7)	(8) 1/2", (4) 3/4"	_	50				

APPLICATIONS

- RACO[®] Boxes are installed in walls or ceilings for lighting fixtures, switches or receptacles
- Square boxes are used where multiple conductor runs are split into two or more directions to bring power to a number of electrical devices
- Drawn boxes are ideal for exposed work applications

PRODUCT FEATURES

- Combination screw heads provide for faster installation
- Thru-the-wall box is designed for shallow wall applications and allows for attachment of wall plate to both faces of box

COMPLIANCE

- 🕀 LISTED
- All RACO UL listed steel boxes are acceptable for use in 2 hr. fire rated floor-ceiling and roof-ceiling assemblies, as well as 2 hr. fire rated bearing and non-bearing wood stud and steel stud walls. For additional information consult Fire Resistance Ratings ANSI/UL 263, Sec. III-6

SQUARE BOXES AND COVERS

4" SQUARE BOXES – WELDED WITH CONDUIT KO'S



181



189, 8189



189RAC



189SM



911-9

APPLICATIONS

- RACO[®] Boxes are installed in walls or ceilings for lighting fixtrues, switches or receptacles
- Square boxes are used where multiple conductor runs are split into two or more directions to bring power to a number of electrical devices

PRODUCT FEATURES

- Combination screw heads provide for faster installation
- TKO[®] Knockouts allow for design and installation flexibility.
- Red boxes, covers and extensions for dedicated life safety alarm circuits

COMPLIANCE

- 🕕 LISTED
- All RACO UL listed steel boxes are acceptable for use in 2 hr. fire rated floor-ceiling and roof-ceiling assemblies, as well as 2 hr. fire rated bearing and non-bearing wood stud and steel stud walls. For additional information consult Fire Resistance Ratings ANSI/UL 263, Sec. III-6
- GOOV Per U.L. 514-A, suitable for use without a bonding jumper in circuits up to 600 volts

CAT. #	DESCRIPTION	CUBIC INCHES (CM3)	KNOCH Sides Conduit	OUTS Bottom Conduit	STD. PKG.	BAR Code
4" Squa	are Box, 1-1/2" Deep – Welded with	Conduit K		CONDON		
181	_	21.0 (344.1)	(8) 3/4"	(1) 1/2" (4) 3/4"	50	—
189	GODV, Raised Ground	21.0 (344.1)	(8) 1/2" (4) TKO	(2) 1/2" (2) TKO	50	—
8189	GOOV, Raised Ground	21.0 (344.1)	(8) 1/2" (4) TKO	(2) 1/2" (2) TKO	50	
189RAC	600V	21.0 (344.1)	(8) 1/2" (4) TKO	(2) 1/2" (2) TKO	50	
189SM	GOOV, Raised Ground, 10" #12 Stranded Copper Pigtail	21.0 (344.1)	(8) 1/2" (4) TKO	(2) 1/2" (2) TKO	50	
911-9	600V, Raised Ground, Painted Red	21.0 (344.1)	(8) 1/2" (4) TKO	(2) 1/2" (2) TKO	50	_

SEE END OF SECTION (PG A78) FOR DETAILED DRAWINGS >>>




A10

4" SQUARE BRACKETED BOXES - WELDED WITH CONDUIT KO'S







with Far-side support (part #978)



189H, 189HS



189HWP



208, 8208







227 BOX-LOC®

CAT. #	DESCRIPTION	CUBIC		KOUTS	STD.	BAR
		INCHES (CM3)	SIDES Conduit	BOTTOM Conduit	PKG.	CODE
4" Squai	re Bracketed Boxes, 1-1/2" Deep – M	Velded with C				
196	GOOV, FS, Flush	21.0 (344.1)	(6) 1/2" (3) TKO	(3) 1/2" (2) TKO	25	—
8196	GODV, FS, Flush	21.0 (344.1)	(6) 1/2" (3) TKO	(3) 1/2" (2) TKO	25	
8197	GOOV, FH, Flush	21.0 (344.1)	(6) 1/2" (3) TKO	(3) 1/2" (2) TKO	25	
199	GOOV, FS, Flush	21.0 (344.1)	(6) 3/4"	(1) 1/2" (4) 3/4"	25	_
208	W, Flush	21.0 (344.1)	(6) 1/2" (3) TKO	(3) 1/2" (2) TKO	25	—
8208	GOOV, W, Flush	21.0 (344.1)	(6) 1/2" (3) TKO	(3) 1/2" (2) TKO	25	
193	GOOV, B, Flush	21.0 (344.1)	(6) 1/2" (3) TKO	(3) 1/2" (2) TKO	25	—
8193	GOOV, B, Flush	21.0 (344.1)	(6) 1/2" (3) TKO	(3) 1/2" (2) TKO	10	
189F	GODY, Raised Ground, 8" #12 Solid Copper Pigtail, UBS Farside Support	21.0 (344.1)	(8) 1/2" (4) TKO	(2) 1/2" (2) TKO	50	—
189H	GODY, Raised Ground, 8" #12 Solid Copper Pigtail, UBS, HM	21.0 (344.1)	(6) 1/2" (3) TKO	(2) 1/2" (2) TKO	20	_
189HS	Raised Ground, 10" #12 Stranded Copper Pigtail, UBS, HM	21.0 (344.1)	(6) 1/2" (3) TKO	(2) 1/2" (2) TKO	20	_
189HWP	GOOV, Raised Ground, UBS, HM	21.0 (344.1)	(6) 1/2" (3) TKO	(2) 1/2" (2) TKO	20	
189M	GOOV, Raised Ground, 8" #12 Solid Copper Pigtail, UBS, HM	21.0 (344.1)	(4) 1/2" (2) TKO	(2) 1/2" (2) TKO	20	_
227	GOOV, MS, Flush, BOX-LOC [®] , Provided with Far-side support (part #978)	21.0 (344.1)	(6) 1/2" (3) TKO	(3) 1/2" (2) TKO	25	

APPLICATIONS

- RACO[®] Boxes are installed in walls or ceilings for lighting fixtrues, switches or receptacles
- Square boxes are used where multiple conductor runs are split into two or more directions to bring power to a number of electrical devices

PRODUCT FEATURES

- Reference the Box Selection section in the front of this catalog for complete description of bracket types and features
- BOX-LOC[®] (MS) Bracket Box is a snap to install. Place the bracket on the open side of the stud first. Slots in the bracket engage the lip of the stud and actually crimp it as you press the bracket on the stud, quickly locking it in place
- TKO[®] Knockouts allow for design and installation flexibility
- UBS Support Welded to box, preset bend points to work with wall thickness 2-1/2" to 6"

COMPLIANCE

- 🕕 LISTED
- All RACO UL listed steel boxes are acceptable for use in 2 hr. fire rated floor-ceiling and roof-ceiling assemblies, as well as 2 hr. fire rated bearing and non-bearing wood stud and steel stud walls. For additional information consult Fire Resistance Ratings ANSI/UL 263, Sec. III-6
- GOOV Per U.L. 514-A, suitable for use without a bonding jumper in circuits up to 600 volts

(3) TKO

(2) TKO



SQUARE BOXES AND COVERS

4" SQUARE EXTENSION RINGS



201, 8201



202



203, 8203



911-6



187



207

APPLICATIONS

 RACO[®] Extension rings provide a means for adding cubic capacity or as an outlet box for surface conduit

PRODUCT FEATURES

- Combination screw heads provide for faster installation
- Red boxes, covers and extensions for dedicated life safety alarm circuits
- RACO[®] 187 can be positioned to accommodate one or two switch boxes

COMPLIANCE

• 🕀 LISTED

		CUBIC	KNOCKOUT	KNOCKOUTȘ		
CAT. #	DESCRIPTION	INCHES (CM ³)	SIDES Conduit	BOTTOM Conduit	STD. PKG.	BAR Code
4" Squ	are Extension Rings, 1-1/2"	Deep – Dra	wn with Conduit KO's			
201	—	22.5 (368.7)	(12) 1/2"	—	50	—
8201	—	22.5 (368.7)	(12) 1/2"	—	25	
202	—	22.5 (368.7)	(8) 3/4"	—	50	—
203	_	22.5 (368.7)	(8) 1/2", (4) 3/4"	—	50	
8203	—	22.5 (368.7)	(8) 1/2", (4) 3/4"	—	20	
911-6	Painted Red	22.5 (368.7)	(8) 1/2", (4) 3/4"	—	50	
187	Attaches to Switch Boxes	22.5 (368.7)	(8) 1/2", (4) 3/4"	—	25	
4" Squ	are Extension Rings, 2-1/8"	Deep – Wel	lded with Conduit KO's			
207	_	30.3 (496.5)	(6) 1/2", (6) 3/4"	_	25	_

SEE END OF SECTION (PG A78) FOR DETAILED DRAWINGS 🌺

4" SQUARE BOXES – WELDED WITH CONDUIT KO'S



232, 8232



232RAC



231, 8231



233, 8233





911-3



232CS

232-0W

()

CAT. #	DESCRIPTION	CUBIC INCHES	KNOC Sides	KOUTS I bottom	STD.	BAR
411 . С		(CM3)	CONDUIT	CONDUIT	PKG.	CODE
4" Squa	re Box, 2-1/8" Deep – Welde		auit NU'S			
232	600V, Raised Ground	30.3 (496.5)	(8) 1/2", (4) TKO	(2) 1/2", (2) TKO	25	—
8232	600V, Raised Ground	30.3 (496.5)	(8) 1/2", (4) TKO	(2) 1/2", (2) TKO	25	
232RAC	600V	30.3 (496.5)	(8) 1/2", (4) TKO	(3) 1/2", (2) TKO	25	—
231	600V, Raised Ground	30.3 (496.5)	(8) 3/4"	(1) 1/2", (4) 3/4"	25	_
8231	600V, Raised Ground	30.3 (496.5)	(8) 3/4"	(1) 1/2", (4) 3/4"	25	
233	600V, Raised Ground	30.3 (496.5)	(8) 1"	(3) 1/2", (2) 3/4"	25	_
8233	600V, Raised Ground	30.3 (496.5)	(8) 1"	(3) 1/2", (2) 3/4"	25	
232SLD	GOOV , Raised Ground 8" #12 Solid Copper Pigtail	30.3 (496.5)	(8) 1/2", (4) TKO	(2) 1/2", (2) TKO	25	_
232SM	GOOV , Raised Ground, 10" #12 Stranded Copper Pigtail	30.3 (496.5)	(8) 1/2", (4) TKO	(2) 1/2", (2) TKO	25	
911-3	600V, Painted Red	30.3 (496.5)	(8) 1/2", (4) TKO	(2) 1/2", (2) TKO	25	
232CS	GOOV , Raised Ground, Elevated Side Knockouts	30.3 (496.5)	(8) 1/2", (4) TKO	(2) 1/2", (2) TKO	25	—
232-OW	GODVI , Raised Ground, Old Work RETRO-RING, Accepts Box Mounting of One or Two Devices	30.3 (496.5)	(8) 1/2", (4) TKO	(2) 1/2", (2) TKO	25	

APPLICATIONS

- RACO[®] Boxes are installed in walls or ceilings for lighting fixtures, switches or receptacles
- Square boxes are used where multiple conductor runs are split into two or more directions to bring power to a number of electrical devices

PRODUCT FEATURES

- Combination screw heads provide for faster installation
- TKO[®] knockouts offer greater flexibility with RACO patented combination 1/2" and 3/4" knockout
- Red boxes, covers and extensions for dedicated life safety alarm circuits

COMPLIANCE

- 🕒 LISTED
- All RACO UL listed steel boxes are acceptable for use in 2 hr. fire rated floor-ceiling and roof-ceiling assemblies, as well as 2 hr. fire rated bearing and non-bearing wood stud and steel stud walls. For additional information consult Fire Resistance Ratings ANSI/UL 263, Sec. III-6.
- GOOV Per U.L. 514-A, suitable for use without a bonding jumper in circuits up to 600 volts

SQUARE BOXES AND COVERS

4" SQUARE BRACKETED BOXES - WELDED WITH CONDUIT KO'S







232HWP, 8232HWP

APPLICATIONS

- RACO[®] Boxes are installed in walls or ceilings for lighting fixtures, switches or receptacles
- Square boxes are used where multiple conductor runs are split into two or more directions to bring power to a number of electrical devices

PRODUCT FEATURES

- Reference the Box Selection section in the front of this catalog for complete description of bracket types and features
- BOX-LOC[®] (MS) Bracket Box is a snap to install. Place the bracket on the open side

of the stud first. Slots in the bracket engage the lip of the stud and actually crimp it as you press the bracket on the stud, quickly locking it in place

232F

- Combination screw heads provide for faster installation
- TKO[®] knockouts offer greater flexibility with RACO[®] patented combination 1/2" and 3/4" knockout
- UBS Support Welded to box, preset bend points to work with wall thickness 2-1/2" to 6"
- Red boxes, covers and extensions for dedicated life safety alarm circuits

COMPLIANCE

238 BOX-LOC®

- 🕪 LISTED
- All RACO UL listed steel boxes are acceptable for use in 2 hr. fire rated floor-ceiling and roof-ceiling assemblies, as well as 2 hr. fire rated bearing and non-bearing wood stud and steel stud walls. For additional information consult Fire Resistance Ratings ANSI/UL 263, Sec. III-6.

911-4

 GOOV Per U.L. 514-A, suitable for use without a bonding jumper in circuits up to 600 volts

CAT #	DECONDION	CUBIC IN.	KNOC	KOUTS	STD.	BAR
CAT. #	DESCRIPTION	(CM3)	SIDES CONDUIT	BOTTOM CONDUIT	PKG.	CODE
4" Square	Box, 2-1/8" Deep – Welded with Conduit KO's					
236	GOOV, FM, Flush	30.3 (496.5)	(6) 3/4"	(1) 1/2", (4) 3/4"	25	
235	GOOV, TS, Flush	30.3 (496.5)	(6) 1/2", (3) TKO	(3) 1/2", (2) TKO	25	
8235	TS, Flush,	30.3 (496.5)	(6) 1/2", (3) TKO	(3) 1/2", (2) TKO	25	
251	B Flush	30.3 (496.5)	(6) 1/2", (3) TKO	(3) 1/2", (2) TKO	25	
232H	Raised Ground, 8" #12 Solid Copper Pigtail, UBS, HM	30.3 (496.5)	(8) 1/2", (4) TKO	(2) 1/2", (2) TKO	25	
232HS	Raised Ground, 10" #12 Stranded Copper Pigtail, UBS, HM	30.3 (496.5)	(8) 1/2", (4) TKO	(2) 1/2", (2) TKO	25	
232HWP	Raised Ground, UBS, HM	30.3 (496.5)	(8) 1/2", (4) TKO	(2) 1/2", (2) TKO	25	
8232HWP	Raised Ground, UBS, HM	30.3 (496.5)	(8) 1/2", (4) TKO	(2) 1/2", (2) TKO	25	
232M	GODY, Raised Ground, 8" #12 Solid Copper Pigtail, UBS, HM	30.3 (496.5)	(8) 1/2", (4) TKO	(2) 1/2", (2) TKO	25	
232F	GODV, Raised Ground 8" #12 Solid Copper Pigtail, UBS	30.3 (496.5)	(8) 1/2", (4) TKO	(2) 1/2", (2) TKO	25	
238	BOX-LOC [®] , MS, Flush, Provided with Far-side support (part #978)	30.3 (496.5)	(6) 1/2", (3) TKO	(3) 1/2", (2) TKO	25	
911-4	FM Bracket, Painted Red	30.3 (496.5)	(6) 1/2", (3) TKO	(3) 1/2", (2) TKO	25	



4" SQUARE PLENUM BOXES AND COVER



226





239



203PL



762



125PL



165PL





257PL



258PL





265PL





250PL

832PL

CAT. #	DESCRIPTION	CU. In.	AIR-TIGHT KNOCKOUTS Sides Bottom		STD. PKG.	BAR Code
411 . С	Diaman Day and Ocurre	(CM3)	CONDUIT	CONDUIT	F KU.	CODE
4" Squa	re Plenum Box and Covers					
226	1-1/2" deep box	21	(8) 1/2", (4) 3/4"	(3) 1/2", (2) 3/4"	50	
231PL	2-1/8" deep box	30.3	(8) 3/4"	(3) 1/2", (2) 3/4"	25	—
239	2-1/8" deep box	30.3	(8) 1/2", (4) 3/4"	(3) 1/2", (2) 3/4"	25	
203PL	1-1/2" deep extension 4" sq. boxes	21	(8) 1/2", (4) 3/4"		50	—
762	Gasketed blank cover for 4" sq. boxes	_	—	—	50	
4" Octa	gon Plenum Boxes and Covers					
125PL	1-1/2" deep box	15.5	(4) 1/2"	(5) 1/2"	50	_
165PL	2-1/8" deep box	21.5	(2) 1/2", (2) 3/4"	(3) 1/2", (2) 3/4"	25	_
722PL	Gasketed blank cover for 4" octagon box	_	—	—	25	_
4-11/16	S" Square Plenum Boxes and Cov	vers				
257PL	2-1/8" deep box	42	(8) 1/2", (4) 3/4"	(3) 1/2", (2) 3/4"	25	_
258PL	2-1/8" deep box	42	(8) 1"	(3) 1/2", (2) 3/4"	25	_
259PL*	2-1/8" deep box	42	(4) 1", (4) 1-1/4"	(3) 1/2", (2) 3/4"	25	—
264PL	2-1/8" deep box	42	(12) 3/4"	(3) 1/2", (2) 3/4"	25	_
265PL	2-1/8" deep box	42	(6) 3/4", (4) 1"	(3) 1/2", (2) 3/4"	25	—
250PL	1-1/2" deep extension 4-11/16" sq. box	30	(8) 1/2", (4) 3/4"		25	
832PL	Gasketed blank cover for 4-11/16" sq. box	—	—	—	25	—

APPLICATIONS

• RACO[®] Plenum boxes are used in above-ceiling applications where air-tight enclosures are required

PRODUCT FEATURES

- To maintain plenum seal, RACO Plenum Boxes do not provide ground screw holes
- Cover gasket is PVC foam material
- Air-tight Knockouts

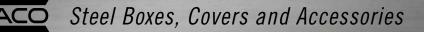
COMPLIANCE

• 🕕 LISTED

* Not UL Rated

SEE END OF SECTION (PG A78) FOR DETAILED DRAWINGS ≫






3-3/4" SQUARE BOXES - WELDED WITH CONDUIT KO'S



256







APPLICATIONS

 RACO[®] Red boxes and covers allow inspector or building owner to immediately identify alarm/fire or life safety systems

PRODUCT FEATURES

- 3-3/4" opening in wall allows for margin of error when using a 4" square cover
- Accepts all 4" square covers and mudrings
- Red boxes, covers and extensions for dedicated life safety alarm circuits

COMPLIANCE

• 🕒 LISTED

CAT. #	DESCRIPTION	CUBIC INCHES	SIDES	KOUTS Bottom	STD. PKG.	BAR Code
3-3/4"	Square Large Capacity Boxes, 3	(CM ³⁾ - 1/2" Deep	CONDUIT <mark>) – <i>Welded with</i></mark>	CONDUIT Conduit KO's		
256		45.0 (737.4)	(12) 1/2"-3/4" Concentric	(4) 1/2"-3/4" Concentric	25	
911-2	Painted Red	45.0 (737.4)	(12) 1/2"-3/4" Concentric	(4) 1/2"-3/4" Concentric	25	—
3-3/4"	Square Large Capacity Brackete	d Boxes, 3	8-1/2" Deep –	Welded with Cond	luit KO's	S
255	FM Bracket	45.0 (737.4)	(10) 1/2"-3/4" Concentric	(4) 1/2"-3/4" Concentric	10	
911-1	FM Bracket, Painted Red	45.0 (737.4)	(10) 1/2"-3/4" Concentric	(4) 1/2"-3/4" Concentric	10	—

SEE END OF SECTION (PG A78) FOR DETAILED DRAWINGS >>>



4" SQUARE BOXES – WELDED WITH ARMORED CABLE / METAL CLAD / FLEX CLAMPS



CAT. #	DESCRIPTION	CUBIC INCHES (CM3)	CABLE Priouts	KNOCKOUTS Sides Conduit	BOTTOM Conduit	STD. PKG.	BAR Code
4" Squa	re Box, 1-1/2" Deep – Wel	ded with Arı	mored Cable	e/Metal Clad/Flex (Clamps		
213	600V	21.0 (344.1)	4	(4) 1/2", (2) TKO	(1) 1/2"	50	—
8213	600V	21.0 (344.1)	4	(4) 1/2", (2) TKO	(1) 1/2"	50	
4" Squa	re Bracketed Box, 1-1/2"	Deep – We	lded with A	rmored Cable/Meta	al Clad/Flex	Clamp	is
213HWP	600V, HM, UBS	21.0 (344.1)	4	(4) 1/2", (2) TKO	(1) 1/2"	20	—
224	600V, B, Flush	21.0 (344.1)	4	(2) 1/2", (1) TKO	(1) 1/2"	25	—
218	600V, FS, Flush	21.0 (344.1)	4	(2) 1/2", (1) TKO	(1) 1/2"	25	—
8218	600V, FS, Flush	21.0 (344.1)	4	(2) 1/2", (1) TKO	(1) 1/2"	25	
229	GOOVI , BOX-LOC [®] , (MS) Flush, Provided with Far-side support (part #978)	21.0 (344.1)	4	(2) 1/2"	(1) 1/2"	25	

APPLICATIONS

- RACO[®] Boxes are installed in walls or ceilings for lighting fixtrues, switches or receptacles
- Square boxes are used where multiple conductor runs are split into two or more directions to bring power to a number of electrical devices

PRODUCT FEATURES

- Reference the Box Selection section in the front of this catalog for complete description of bracket types and features
- BOX-LOC[®] (MS) Bracket Box is a snap to install. Place the bracket on the open side of the stud first. Slots in the bracket engage the lip of the stud and actually crimp it as you press the bracket on the stud, quickly locking it in place
- UBS Support Welded to box, preset bend points to work with wall thickness 2-1/2" to 6"
- Combination screw heads provide for faster installation
- TKO[®] Knockouts offer greater flexibility with RACO patented combination 1/2" and 3/4" knockout

COMPLIANCE

- 🕒 LISTED
- All RACO UL listed steel boxes are acceptable for use in 2 hr. fire rated floor-ceiling and roof-ceiling assemblies, as well as 2 hr. fire rated bearing and non-bearing wood stud and steel stud walls. For additional information consult Fire Resistance Ratings ANSI/UL 263, Sec. III-6.
- GOOV Per U.L. 514-A, suitable for use without a bonding jumper in circuits up to 600 volts

SQUARE BOXES AND COVERS

4" SQUARE BOXES - WELDED WITH ARMORED CABLE / METAL CLAD / FLEX CLAMPS











248HWP



243 BOX-LOC®

APPLICATIONS

- RACO[®] Boxes are installed in walls or ceilings for lighting fixtrues, switches or receptacles
- Square boxes are used where multiple conductor runs are split into two or more directions to bring power to a number of electrical devices

PRODUCT FEATURES

- Reference the Box Selection section in the front of this catalog for complete description of bracket types and features
- BOX-LOC[®] (MS) Bracket Box is a snap to install. Place the bracket on the open side of the stud first. Slots in the bracket engage the lip of the stud and actually crimp it as you press the bracket on the stud, quickly locking it in place
- Combination screw heads provide for faster installation
- TKO[®] knockouts offer greater flexibility with RACO patented combination 1/2" and 3/4" knockout

COMPLIANCE

- 🕒 LISTED
- All RACO UL listed steel boxes are acceptable for use in 2 hr. fire rated floor-ceiling and roof-ceiling assemblies, as well as 2 hr. fire rated bearing and non-bearing wood stud and steel stud walls. For additional information consult Fire Resistance Ratings ANSI/UL 263, Sec. III-6.
- GOOV Per U.L. 514-A, suitable for use without a bonding jumper in circuits up to 600 volts

CAT. #	DESCRIPTION	CUBIC INCHES (CM ³)	CABLE Priouts	KNOCKOUTS Sides Conduit	BOTTOM Conduit	STD. PKG.	BAR Code
4" Squa	re Box, 2-1/8" Deep – Wela	led with A	rmored Cabi	le/Metal Clad/Flex C	lamps		
248	600V	30.3 (496.5)	4	(4) 1/2", (2) TKO	(1) 1/2"	25	
4" Squa	re Bracketed Box, 2-1/8" [Deep — W	lelded with P	Armored Cable/Meta	l Clad/Flex	Clamp	S
241	600V, TS, Flush	30.3 (496.5)	4	(2) 1/2", (1) TKO	(1) 1/2"	25	
8241	600V , TS, Flush	30.3 (496.5)	4	(2) 1/2", (1) TKO	(1) 1/2"	25	
249	600V, B, Flush	30.3 (496.5)	4	(2) 1/2", (1) TKO	(1) 1/2"	25	
248HWP	600V, HM Bracket, UBS	30.3 (496.5)	4	(2) 1/2", (1) TKO	(1) 1/2"	25	
243	600V, BOX-LOC [®] , (MS) Flush, Provided w/Far-side support (part #978)	30.3 (496.5)	4	(2) 1/2", (1) TKO	(1) 1/2"	25	

SEE END OF SECTION (PG A78) FOR DETAILED DRAWINGS ≫



4" SQUARE STAB-IT[®] BOXES – WELDED WITH ARMORED CABLE / METAL CLAD / FLEX CLAMPS



being used.

PRODUCT FEATURES

- Designed for quick installation of flex, MC, MCI, MCI-A, AC, and HCF Cable. Refer to STAB-iT chart on page A-7
- Accepts cable sizes from 14/2 up to 10/3 for most cable types
- Each STAB-iT connector accommodates two cables
- Pre-installed 8" solid #12 pigtail for faster installation

COMPLIANCE

• 🕀 LISTED

All RACO UL listed steel boxes are acceptable for use in 2 hr. fire rated floor-ceiling and roof-ceiling assemblies, as well as 2 hr. fire rated bearing and non-bearing wood stud and steel stud walls. For additional information consult Fire Resistance Ratings ANSI/UL 263, Sec. III-6

		CU. CABLE	KNOCKOUTS			BAR				
CAT. #	DESCRIPTION	IN. (CM ³)	PRIOUTS	SIDES CONDUIT	BOTTOM CONDUIT		CODE			
4" Square S	tab-iT Box, 2-1/8" Deep — Welded with Armored Cable/Metal Clad/Fi	lex Clan	ips							
232S*	(1) STAB-iT Connector, w/ Pigtail			(6) 1/2", (3) 1/2"-3/4" TKO	(1) 1/2", (1) 1/2"-3/4" TKO	25				
232MS	(1) STAB-iT Connector, M Brkts., w/ Pigtail & UBS			(6) 1/2", (3) 1/2"-3/4" TKO	(1) 1/2", (1) 1/2"-3/4" TKO	25				
232SCM*	(1) STAB-iT Connector, w/Pigtail, Cable Mgmt. Clip & UBS				2	2	(6) 1/2", (3) 1/2"-3/4" TKO	(1) 1/2", (1) 1/2"-3/4" TKO	25	
232MSCM	(1) STAB-iT Connector, M Brkts., w/Pigtail, Cable Mgmt. Clip & UBS		Z	(6) 1/2", (3) 1/2"-3/4" TKO	(1) 1/2", (1) 1/2"-3/4" TKO	25				
232MSHF	(1) STAB-iT Connector, M Brkts., w/Pigtail & heavy duty UBS			(6) 1/2", (3) 1/2"-3/4" TKO	(1) 1/2", (1) 1/2"-3/4" TKO	25				
232MSCMHF	(1) STAB-iT Connector, M Brkts., w/Pigtail, Cable Mgmt. Clip & heavy duty UBS					(6) 1/2", (3) 1/2"-3/4" TKO	(1) 1/2", (1) 1/2"-3/4" TKO	25		
244S	(2) STAB-iT Connectors on top, w/Pigtail			(6) 1/2", (3) 1/2"-3/4" TKO	(1) 1/2", (1) 1/2"-3/4" TKO	25				
244SCM	(2) STAB-iT Connectors on top, w/Pigtail & Cable Mgmt.Clips	30.3		(6) 1/2", (3) 1/2"-3/4" TKO	(1) 1/2", (1) 1/2"-3/4" TKO	25				
244MS	(2) STAB-iT Connectors, Connectors on top, M Brkts., w/Pigtail	30.3 (496.5)		(6) 1/2", (3) 1/2"-3/4" TKO	(1) 1/2", (1) 1/2"-3/4" TKO	25				
244MSHF	(2) STAB-iT Connectors on top, M brkts., w/Pigtail, & heavy duty UBS			(6) 1/2", (3) 1/2"-3/4" TKO	(1) 1/2", (1) 1/2"-3/4" TKO	25				
244MSCM	(2) STAB-iT Connectors on top, M Brkts., w/Pigtail & UBS			(6) 1/2", (3) 1/2"-3/4" TKO	(1) 1/2", (1) 1/2"-3/4" TKO	25				
244MSCMHF	(2) STAB-iT Connectors on top, H Brkt., w/Pigtail, Cable Mgmt. Clips & heavy duty UBS		4	(6) 1/2", (3) 1/2"-3/4" TKO	(1) 1/2", (1) 1/2"-3/4" TKO	25				
248S	(2) STAB-iT Connectors, w/ Pigtail			(4) 1/2", (1) 1/2"-3/4" TKO	(1) 1/2"	25				
248HS	(2) STAB-iT Connectors, H Brkt., w/Pigtail & UBS			(4) 1/2", (1) 1/2"-3/4" TKO	(1) 1/2"	25				
248MSHF	(2) STAB-iT Connectors, M Brkts., w/ Pigtail & heavy duty UBS			(4) 1/2", (1) 1/2"-3/4" TKO	(1) 1/2"	25				
248MS	(2) STAB-iT Connectors, M Brkts., w/ Pigtail			(4) 1/2", (1) 1/2"-3/4" TKO	(1) 1/2"	25				

* cULus Listed. All other models are UL Listed.

For information on UBS and heavy duty UBS see page A30.

SEE END OF SECTION (PG A78) FOR DETAILED DRAWINGS \gg

SQUARE BOXES AND COVERS

4" SQUARE BOXES – WELDED WITH NONMETALLIC SHEATHED CABLE CLAMPS

242





228 BOX-LOC®





APPLICATIONS

- RAC0[®] Boxes are installed in walls or ceilings for lighting fixtrues, switches or receptacles
- Square boxes are used where multiple conductor runs are split into two or more directions to bring power to a number of electrical devices

PRODUCT FEATURES

- Reference the Box Selection section in the front of this catalog for complete description of bracket types and features
- BOX-LOC[®] (MS) Bracket Box is a snap to install. Place the bracket on the open side of the stud first. Slots in the bracket engage the lip of the stud and actually crimp it as you press the bracket on the stud, quickly locking it in place
- · Combination screw heads provide for faster installation
- TKO[®] knockouts offer greater flexibility with RACO patented combination 1/2" and 3/4" knockout

		CUBIC		KNOCKOUTS		CTD	DAD	
CAT. #	DESCRIPTION	INCHES (CM3)	CABLE Priouts	SIDES Conduit	BOTTOM Conduit	STD. PKG.	BAR Code	
4" Squa	" Square Box, 1-1/2" Deep – Welded with Nonmetallic Sheathed Cable Clamps							
211	600V	21.0 (344.1)	4	(4) 1/2", (2) TKO	(1) 1/2"	50	—	
8211	600V	21.0 (344.1)	4	(4) 1/2", (2) TKO	(1) 1/2"	50		
223	GOOV, FS, Flush	21.0 (344.1)	4	(2) 1/2", (1) TKO	(1) 1/2"	25		
225	GOOV, B, Flush	21.0 (344.1)	4	(2) 1/2", (1) TKO	(1) 1/2"	25	—	
228	GODVI , BOX-LOC [®] , (MS) Flush, Provided w/Far-side support (part #978)	21.0 (344.1)	4	(2) 1/2" (1) TKO	(1) 1/2"	25		
4" Squa	re Box, 2-1/8" Deep – Weld	ded with No.	nmetallic S	heathed Cable Cla	mps			
242	600V	30.3 (496.5)	4	(4) 1/2", (2) TKO	(1) 1/2"	25	—	
240	GOOV, TS, Flush	30.3 (496.5)	4	(2) 1/2", (1) TKO	(1) 1/2"	25	—	
8240	600V, TS, Flush	30.3 (496.5)	4	(2) 1/2", (1) TKO	(1) 1/2"	25		

COMPLIANCE

- 🕩 LISTED
- All RACO UL listed steel boxes are • acceptable for use in 2 hr. fire rated floor-ceiling and roof-ceiling assemblies, as well as 2 hr. fire rated bearing and non-bearing wood stud and steel stud walls. For additional information consult Fire Resistance Ratings ANSI/UL 263, Sec. III-6.
- GOOV Per U.L. 514-A, suitable for use without a bonding jumper in circuits up to 600 volts

SEE END OF SECTION (PG A78) FOR DETAILED DRAWINGS >>>



SQUARE BOXES AND COVERS



752, 8752, 8752-5

4" SQUARE COVERS



753, 8753, 8753-5



754



911-8



787



774, 775, 8775 782



771, 8771, 772, 8772 773, 8773, 768, 8768



785, 786

CATALOG #		CUBIC INCHES (CM ³)	STD. PKG.	BAR CODE
4" Square	Flat Covers			
752	Flat, Blank	—	50	—
8752	Flat, Blank	_	50	
8752-5*	Flat, Blank	—	50	
753	Flat, 1/2" KO in Center	—	50	—
8753	Flat, 1/2" KO in Center	—	50	1111111
8753-5*	Flat, 1/2" KO in Center	_	50	
754	Flat, 3/4" KO in Center	_	50	—
911-8	Flat, Blank, Painted Red	—	50	
4" Square	Single Device Covers			
787	Flat	—	25	
771	Raised 1/4"	1.5 (24.6)	100	—
8771	Raised 1/4"	1.5 (24.6)	25	
782	Raised 1/2" Tile	3.5 (57.3)	25	
772	Raised 1/2" Drawn	3.5 (57.3)	100	—
8772	Raised 1/2" Drawn	3.5 (57.3)	50	
768	Raised 5/8"	4.5 (73.7)	50	—
8768	Raised 5/8"	4.5 (73.7)	25	
773	Raised 3/4"	5.5 (90.1)	50	—
8773	Raised 3/4"	5.5 (90.1)	25	
774	Raised 1"	7.5 (122.9)	25	
775	Raised 1-1/4"	9.5 (115.6)	25	_
8775	Raised 1-1/4"	9.5 (115.6)	25	
785	Raised 1-1/2"	11.3 (185.2)	25	_

APPLICATIONS

- RACO[®] covers are used to close an outlet box
- Raised device covers are used for mounting switches or receptacles

PRODUCT FEATURES

- Angled mounting slots compensate up to 12° for box misalignment
- Red boxes, covers and extensions for dedicated life safety alarm circuits

COMPLIANCE

• (U) LISTED

Raised 2" *5 Bundles of 10 - sold in carton quantities only

786

25

14.5 (237.6)

A21



SQUARE BOXES AND COVERS

4" SQUARE COVERS



791



779, 8779



780



781, 8781



769, 8769



795, 796

APPLICATIONS

- Raised device covers are used for mounting switches or receptacles
- Low voltage partitions may be added to conduit-type boxes to divide power from voice/data

PRODUCT FEATURES

• Angled mounting slots compensate up to 12° for box misalignment

COMPLIANCE

• (h) LISTED

CATALOG # 4" Square 1	DESCRIPTION wo Device and Tile Covers	CUBIC INCHES (CM ³)	STD. PKG.	BAR CODE
791	Flat		25	
777	Raised, 1/4", Drawn	3.0 (49.2)	50	
8777-0	Raised, 1/4", Drawn	3.0 (49.2)	10	
778	Raised, 1/2", Drawn	5.5 (90.1)	50	
8778	Raised, 1/2", Drawn	5.5 (90.1)	25	1111111
769	Raised, 5/8", Drawn	7.3 (119.6)	50	
8769	Raised, 5/8", Drawn	7.3 (119.6)	25	
779	Raised, 3/4", Drawn	8.8 (144.2)	50	
8779	Raised, 3/4", Drawn	8.8 (144.2)	25	
780	Raised, 1", Drawn	12.0 (196.6)	25	
781	Raised, 1-1/4", Drawn	15.0 (245.8)	25	
8781	Raised, 1-1/4", Drawn	15.0 (245.8)	25	
795	Raised, 1-1/2", Welded	15.5 (253.9)	25	
796	Raised, 2", Welded	20.5 (335.9)	25	

ADJUSTABLE MUD RINGS













768AMR

769AMR

822AMR

756AMR

C	ATALOG #	DESCRIPTION		STD. PKG.	BAR CODE
A	djustable				
	768AMR	1-gang Adjustable Mud Ring for 4" sq. boxes		25	1111111
	769AMR	2-gang Adjustable Mud Ring for 4" sq. boxes		25	1111111
	822AMR	3-gang Adjustable Round Mud Ring for 942 box		10	1111111
	756AMR	Adjustable Round Mud Ring for 4" sq. boxes		25	

APPLICATIONS

 Maintain code-compliant installations in hospitals, health care and multi-family applications. Great for use with ceramic tile

PRODUCT FEATURES

- 1/2" to 1-3/8" adjustability range
- Depth adjusted by 2 screws located on opposite sides
- Adjustment screws are clearly visible and accessible even after device is installed
- All screws are inside of ring eliminating damage from router
- Design allows 2-gang cover to be installed without removing box screws
- For use with 2-1/8" deep boxes only

COMPLIANCE

• 📣 🛯 LISTED





SQUARE BOXES AND COVERS

STUD MOUNT MUD RINGS



772B



768B



773B



778B



769B



779B

APPLICATIONS

• RACO Stud-Mount Mud Rings provide secure support for 4" square boxes and feature a built-in mud ring.

PRODUCT FEATURES

- Rigid bracket design eliminates the need for far-side support
- Ability to eliminate electrical boxes in low-voltage installations
- Can be installed from both sides of steel studs
- Positive Posting Tabs ensure consistent alignment on stud
- Center window for accurate positioning
- Works with all box depths and stud sizes with no adjustment required
- Mounts quickly and easily to face of stud


COMPLIANCE

• (h) LISTED

CATALOG #	DESCRIPTION	WT. LBS. PER 100	CUBIC INCHES	STD. PKG.	BAR Code
4" Stud Mo	unt Mud Rings				
772B	One Device Raised 1/2"	42	3.5	25	
768B	One Device Raised 5/8"	44	4.5	25	
773B	One Device Raised 3/4"	47	5.5	25	
778B	Two Device Raised 1/2"	37	5.5	20	
769B	Two Device Raised 5/8"	40	7.3	20	
779B	Two Device Raised 3/4"	42	8.8	20	



SQUARE BOXES AND COVERS















843HAMR

818HAMR

CATALOG #	ATALOG # DESCRIPTION		BAR Code		
Hinged Adj	Hinged Adjustable Mud Rings for 4" Square Boxes				
768HAMR	1-Gang Hinged Adjustable Mud Ring	25			
769HAMR	2-Gang Hinged Adjustable Mud Ring	25			
Hinged Adj	ustable Mud Rings for 4-11/16" Square Boxes				
843HAMR	1-Gang Hinged Adjustable Mud Ring	25			
818HAMR	2-Gang Hinged Adjustable Mud Ring	25			

APPLICATIONS

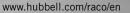
 Maintain code-compliant installations in hospitals, health care and multi-family applications. Perfect for boxeds mounted behind drywall or ceramic tile.

PRODUCT FEATURES

- 1/2" to 1-3/8" adjustability range
- Available for 4" square and 4-11/16" square boxes
- 1-Gang and 2-Gang versions
- Hinged design allows easy and quick access to install conduit connectors and wiring
- Adjustment screws are clearly visible and accessible even after device is installed
- Unique design allows for mud ring to be opened in the field
- Design allows 2-gang cover to be installed without removing box screws
- For use with 2-1/8" deep boxes

COMPLIANCE








SQUARE BOXES AND COVERS

HINGED MUD RINGS



779H

CATALOG #	DESCRIPTION	STD. PKG.	BAR Code
Hinged Mu	d Rings for 4" Square Boxes		
772H	1-Gang Hinged Mud Ring 1/2" raised	25	
768H	1-Gang Hinged Mud Ring 5/8" raised	25	
773H	1-Gang Hinged Mud Ring 3/4" raised	25	
778H	2-Gang Hinged Mud Ring 1/2" raised	25	
769H	2-Gang Hinged Mud Ring 5/8" raised	25	
779H	2-Gang Hinged Mud Ring 3/4" raised	25	

APPLICATIONS

• Perfect for boxes mounted behind drywall or ceramic tile in commercial or residential applications

PRODUCT FEATURES

- Unique design allows for mud ring to be opened in the field
- Hinged design allows for easy and quick access to install conduit connectors and wiring
- Accepts all standard devices
- 2-gang versions accept low voltage partitions

COMPLIANCE

• (h) LISTED

A26

SQUARE BOXES AND COVERS

4" SQUARE PARTITIONS



706RAC, 707RAC

1		100	•
		-	
	10.0		

708, 709

APPLICATIONS

- Low voltage partitions may be added to conduit-type boxes to divide power from voice/data
- Must be used with raised covers

PRODUCT FEATURES

- Partition divides 4" square boxes into two compartments
- Use with two-device covers which have a slot for the partition
- Partition is scored so it can be broken at the proper depth of box and cover combination
- Helpful hint: Assemble the box with the partition in place before breaking off at the scored tab. This will prevent you from breaking off more tab than needed

CAT. #	DESCRIPTION	STD. PKG.	BAR COD				
Low Volt	Low Voltage Partitions for 1-1/2" Depth Boxes and 2-Device Covers						
706RAC	Fits 1/4", 1/2", 3/4" or 1" Cover Depth (#777, 778, 8778, 779, 8779, 780)	25	—				
708	Fits 1-1/4", 1-1/2" or 2" Cover Depth (#781, 8781, 795, 796)	25					
Low Volt	age Partitions* for 2-1/8" Depth Boxes and 2-Device Covers						
707RAC	Fits 1/4", 1/2", 3/4" or 1" Cover Depth (#777, 778, 8778, 779, 8779, 780)	25					
709	Fits 1-1/4", 1-1/2" or 2" Cover Depth (#781, 8781, 795, 796)	25					

Boxes, covers, and partitions must be ordered separately.

For 1-1/2" and 2-1/8" deep boxes with 5/8" cover, partition not available. Partitions are usable but not UL listed for 4-11/16" sq. box.

4" SQUARE FIXTURE COVERS



756-759, 767, 8756, 8767



897KH

CAT. #	DESCRIPTION	CUBIC INCHES (CM ³)	RECOMMENDED Ceiling fan (Dynamic) LBS.	D MAX. LOADS Fixture (Static) LBS.	STD. PKG.	BAR Code
4" Squa	are Fixture Covers					
767	Raised, 1/2" Open, Ears 2-3/4" O.C.	3.0 (49.2)	No	50	25	—
8767	Raised, 1/2" Open, Ears 2-3/4" O.C.	3.0 (49.2)	No	50	25	
756	Raised, 5/8" Open, Ears 2-3/4" O.C.	4.0 (65.5)	No	50	100	—
8756	Raised, 5/8" Open, Ears 2-3/4" O.C.	4.0 (65.5)	No	50	25	
759	Raised, 3/4" Open, Ears 2-3/4" O.C.	5.0 (81.9)	No	50	25	
757	Raised, 1" Open, Ears 2-3/4" O.C.	6.8 (111.4)	No	50	25	
758	Raised, 1-1/4" Open, Ears 2-3/4" O.C.	8.5 (139.3)	No	50	25	—
4" Square Swivel Fixture Covers						
897KH	KWIK-HANG [®] for 4" Sq. Boxes, 1/2" or 3/4" Pipe	_	No	50	25	

APPLICATIONS

• Raised fixture covers are used where fixtures will be installed

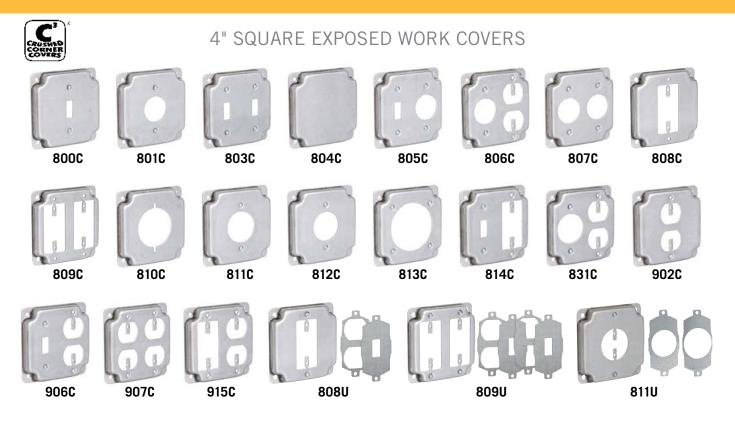
PRODUCT FEATURES

- Angled mounting slots compensate up to 12° for box misalignment
- Swivel covers restricted to 20° swing from vertical
- KWIK-HANG[®] 897KH allows easy installation of high bay lighting fixtures. Fixture rests in position while wiring is completed

COMPLIANCE

• 🕕 LISTED

SQUARE BOXES AND COVERS



APPLICATIONS

 RACO[®] surface covers are used to support switches or receptacles in areas where the box is surface mounted or positioned in exposed work applications

PRODUCT FEATURES

- RACO[®] exposed work covers include driven screws and break-off lock nuts
- RACO[®] Exposed work covers meet the requirements of the 2020 NEC Article 250.146 (A). No bonding jumper is required for covers with:
 - (1) Crushed corners
 - (2) Two or more device attachment fasteners that are permanent with thread-locking, screws, or nut-locking means
 - (3) Insulating retaining washer removed for at least one device attachment screw
- Break-off tabs or hardware included

COMPLIANCE

• 🖤 us LISTED

CATALOG #	DESCRIPTION	CUBIC IN. (CM3)	STD. PKG.	BAR CODE
4" Square,	Crushed Corner Covers – Raised 1/2"			
800C	1 Toggle Switch	6.5 (106.5)	10	
801C	1 Receptacle 1.406" Dia.	6.5 (106.5)	10	
803C	2 Toggle Switches	6.5 (106.5)	10	
804C	Blank, No Holes	6.5 (106.5)	10	
805C	1 Toggle Switch and 1 Receptacle 1.406" Dia.	6.5 (106.5)	10	
806C	1 Duplex and 1 Receptacle 1.406" Dia.	6.5 (106.5)	10	
807C	2 Receptacles 1.406" Dia.	6.5 (106.5)	10	
808C	1 GFCI	6.5 (106.5)	10	
809C	2 GFCI	6.5 (106.5)	10	
810C	30A-50A Receptacle 2.141" Dia.	6.5 (106.5)	10	
811C	30A Locking 1.719" Dia.	6.5 (106.5)	10	
812C	20A Receptacle 1.620" Dia.	6.5 (106.5)	10	
813C	30-60A Receptacle 2.625" Dia.	6.5 (106.5)	10	
814C	1 GFCI and 1 Toggle Switch	6.5 (106.5)	10	
831C	1 Duplex, 1 20A, 1.620" Dia.	6.5 (106.5)	10	
902C	1 Duplex Receptacle	6.5 (106.5)	10	
906C	1 Duplex Receptacle and 1 Toggle Switch	6.5 (106.5)	10	
907C	2 Duplex Receptacles	6.5 (106.5)	10	
915C	1 GFCI and 1 Duplex Receptacle	6.5 (106.5)	10	
4" Square,	Universal Crushed Corner Covers – <i>Raised 1/2</i> ",	Insert Plates		
808U	Universal for 1 Device: 1 GFCI, 1 Duplex, 1 Toggle	6.5 (106.5)	10	
809U	Universal for 2 Devices: 2 GFCI, 2 Duplex or 2 Toggle	6.5 (106.5)	10	
811U	Universal for 1 Round Device: 1.405" Dia. Hole, 1.620" Dia. Hole, 1.709" Dia. Hole	6.5 (106.5)	10	

4-11/16" SQUARE BOXES AND EXTENSION RINGS - DRAWN WITH CONDUIT KO'S





245







250



262

		CUBIC	KNOCK	OUTS	STD.	BAR		
CAT. #	DESCRIPTION	INCHES (CM ³)	SIDES CONDUIT	BOTTOM Conduit		CODE		
4-11/16" Square Boxes, 1-1/2" Deep – Drawn with Conduit KO's								
245	—	29.5 (483.4)	(12) 1/2"	(3) 1/2", (2) 3/4"	25	—		
246	—	29.5 (483.4)	(10) 3/4"	(3) 1/2", (2) 3/4"	25	_		
247	—	29.5 (483.4)	(8) 1/2", (4) 3/4"	(3) 1/2", (2) 3/4"	25	—		
4-11/16	4-11/16" Square Extension Rings – Drawn with Conduit KO's							
250	1-1/2" Depth	29.5 (483.4)	(8) 1/2", (4) 3/4"	—	25	—		
262	2-1/8" Depth	43.0 (704.6)	(8) 1/2", (4) 3/4"	—	25			

246

APPLICATIONS

- RACO[®] 4-11/16" Boxes are used for a wide variety of industrial applications where larger sized conductors or wiring devices are needed and more volume is required
- Drawn boxes are ideal for exposed work applications (surface mounted wiring)
- RACO[®] Extension rings provide a means for adding cubic capacity or as an outlet box for surface conduit

PRODUCT FEATURES

• Combination screw heads provide for faster installation

COMPLIANCE



SEE END OF SECTION (PG A79) FOR DETAILED DRAWINGS \gg

SQUARE BOXES AND COVERS



- being used
- Ideal for pre-fab

PRODUCT FEATURES

- Accepts larger cable, including PC-PCS luminaire cables for smart building applications
- Each STAB-iT connector accommodates three cables
- Available with built-in cable management clip, offering first means of support
- Available with "M" brackets for stud mounting
- Pre-installed 8" solid #12 pigtail for faster
- in circuits up to 600 volts
- · Improved design allows each cable to easily be removed, allows connector to be reused

COMPLIANCE

• (W) LISTED





New, Heavy Duty UBS (987), accommodates 2.5" - 6" stud depths featured on models ending in HF



All models with an "M" or "H" after the 3 digit number feature RACO's Uninversal Box Support. This excludes part numbers ending with "HF"

		CUBIC		KNOCKOUTS		STD.	BAR			
CAT. #	CAT. # DESCRIPTION II		CABLE Priouts	SIDES CONDUIT	BOTTOM CONDUIT	PKG.	CODE			
4-11/16" Squ	are STAB-iT [®] Box, 2-1/8" Deep — Welded with Armored Cable/Metal Cla	ad/Flex (Clamps							
252S* (1	1) <i>STAB-iT II</i> Connector, w/Pigtail			(9) 1/2"-3/4", (1) 3/4"-1" TKO	(1) 1/2", (1) 1/2"-3/4" TKO	25				
252SCM* (1) STAB-iT II Connector, w/Pigtail, & Cable Mgmt. Clip			(9) 1/2"-3/4", (1) 3/4"-1" TKO	(1) 1/2", (1) 1/2"-3/4" TKO	25				
252MS* (2	1) STAB-iT II Connector, M brkts., w/Pigtail & UBS					3	(9) 1/2"-3/4", (1) 3/4"-1" TKO	(1) 1/2", (1) 1/2"-3/4" TKO	25	
252MSCM* (1	1) STAB-iT II Connector, M brkts., w/Pigtail, Cable Mgmt. Clip & UBS	42.0	3	(9) 1/2"-3/4", (1) 3/4"-1" TKO	(1) 1/2", (1) 1/2"-3/4" TKO	25				
252MSCMHF (1) STAB-iT II Connector, M brkts., w/Pigtail, Cable Mgmt. Clip & heavy duty UBS	(688.3)		(9) 1/2"-3/4", (1) 3/4"-1" TKO	(1) 1/2", (1) 1/2"-3/4" TKO	25				
252MSHF (1) STAB-iT II Connector, M brkts., w/pigtail & heavy duty UBS			(9) 1/2"-3/4", (1) 3/4"-1" TKO	(1) 1/2", (1) 1/2"-3/4" TKO	25				
254S* (2	2) <i>STAB-iT II</i> Connectors on top, w/pigtail		6	(8) 1/2"-3/4" TKO	(1) 1/2", (1) 1/2"-3/4" TKO	25				
254SCM* (2	2) STAB-iT II Connectors on top, w/Pigtail, Cable Mgmt. Clips & UBS		O	(8) 1/2"-3/4" TKO	(1) 1/2", (1) 1/2"-3/4" TKO	25				
987 H	Heaby duty Universal Box Support (UBS)	-	_	-	_	25				

* cULus Listed. All other models are UL Listed.

SEE END OF SECTION (PG A79) FOR DETAILED DRAWINGS >>>

4-11/16" SQUARE BOXES – WELDED WITH CONDUIT KO'S



257, 8257,

8257SP





259



265, 8265, 8265SP



911-12

257SM



258SM



257F





257HWP





257H, 257HS





APPLICATIONS

PRODUCT FEATURES



266 BOX-LOC®

• RACO[®] 4-11/16" Boxes are used for a wide variety of industrial applications where larger sized conductors or wiring devices are needed and more volume is required

• Reference the Box Selection section in the front of this catalog for complete description of bracket types and features BOX-LOC[®] (MS) Bracket Box is a snap to install. Place the bracket on the open side of the stud first. Slots in the bracket engage the lip of the stud and actually crimp it as you press the bracket on the stud, quickly

CAT. #	DESCRIPTION	CUBIC INCHES (CM3)	KNO Sides Conduit	CKOUTS BOTTOM CONDUIT	STD. PKG.	BAR Code
4-11/16	" Square Boxes, 2-1/8" Dee	<mark>p –</mark> Welded		s		
257	600V, Raised Ground	42.0 (688.2)	(12) TKO	(1) 1/2", (3) TKO	25	—
8257	600V, Raised Ground	42.0 (688.2)	(12) TKO	(1) 1/2", (3) TKO	25	
8257SP	600V, Raised Ground	42.0 (688.2)	(12) TKO	(1) 1/2", (3) TKO	20	
258	600V, Raised Ground	42.0 (688.2)	(8) 1"	(1) 1/2", (3) TKO	25	
259*	600V, Raised Ground	42.0 (688.2)	(6) 1-1/4"	(1) 1/2", (3) TKO	25	
265	600V, Raised Ground	42.0 (688.2)	(4) 3/4", (4) 1"	(1) 1/2", (3) TKO	25	—
8265	600V, Raised Ground	42.0 (688.2)	(4) 3/4", (4) 1"	(1) 1/2", (3) TKO	25	
8265SP	600V, Raised Ground	42.0 (688.2)	(4) 3/4", (4) 1"	(1) 1/2", (3) TKO	20	
911-12	600V, Raised Ground, Painted Red	42.0 (688.2)	(12) TKO	(1) 1/2", (3) TKO	25	—
257SM	GOOV , Raised Ground, 10" #12 Stranded Copper Pigtail	42.0 (688.2)	(12) TKO	(1) 1/2" (3) TKO	25	
258SM	GOOV , Raised Ground, 10" #12 Stranded Copper Pigtail	42.0 (688.2)	(8) 1"	(1) 1/2" (3) TKO	25	
257F	600V, Raised Ground, 8" #12 Solid Copper Pigtail, UBS	42.0 (688.2)	(12) TKO	(1) 1/2" (3) TKO	20	—
4-11/16	" Square Bracketed Boxes, 2	2-1/8" Deep) — Welded with C	Conduit KO's		
257H	GOOV , Raised Ground, 8" #12 Solid Copper Pigtail, UBS, HM	42.0 (688.2)	(12) TKO	(1) 1/2" (3) TKO	20	—
257HS	GOOV, Raised Ground, 10" #12 Stranded Copper Pigtail, UBS, HM	42.0 (688.2)	(12) TKO	(1) 1/2" (3) TKO	20	—
257HWP	Raised Ground, UBS, HM	42.0 (688.2)	(12) TKO	(1) 1/2", (3) TKO	20	—
257M	GOOV, Raised Ground, 8" #12 Solid Copper Pigtail, UBS, HM	42.0 (688.2)	(12) TKO	(1) 1/2" (3) TKO	20	—
254	600V, Raised Ground, FM	42.0 (688.2)	(9) TKO	(1) 1/2", (3) TKO	25	
266	GODV , Raised Ground, BOX-LOC [®] , MS Flush, Provided w/Far-side support (part #978)	42.0 (688.2)	(9) TKO	(1) 1/2" (3) TKO	25	

* Not UL Rated

and installation flexibility

locking it in place

for faster installation

• UBS Support - Welded to box, preset bend points to work with wall thickness 2-1/2" to 6"


Combination screw heads provide

TK0[®] knockouts allow for design

• Red boxes, covers and extensions for dedicated life safety alarm circuits

COMPLIANCE

- 🕀 LISTED
- GOOV Per U.L. 514-A, suitable for use without a bonding jumper in circuits up to 600 volts





4-11/16" ADJUSTABLE MUD RINGS

APPLICATIONS

• Maintain code-compliant installations in hospitals, health care and multi-family applications. Great for use with ceramic tile

PRODUCT FEATURES

- 1/2" to 1-3/8" adjustability range
- Depth adjusted by 2 screws located on opposite sides
- Adjustment screws are clearly visible and accessible even after device is installed
- All screws are inside of ring eliminating damage from router
- Design allows 2-gang cover to be installed without removing box screws
- For use with 2-1/8" deep boxes

COMPLIANCE

• EUSTED





868AMR

869AMR

CATALOG # Adjustable	DESCRIPTION Mud Rings	STD. PKG.	BAR CODE
868AMR	1-gang Adjustable Mud Ring for 4-11/16" sq. boxes	25	
869AMR	2-gang Adjustable Mud Ring for 4-11/16" sq. boxes	25	

4-11/16" SQUARE COVERS



PRODUCT FEATURES

• Red boxes, covers and extensions for dedicated life safety alarm circuits

COMPLIANCE

• 🕒 LISTED

HUBBELL

CAT. #	DESCRIPTION	STD. PKG.	BAR CODE
4-11/16			
832	Flat, Blank	50	
832SP	Flat, Blank	25	
833	Flat, 1/2" KO, Centered	50	
8833-5*	Flat, 1/2" KO, Centered	50	
911-11	Flat, Blank, Painted Red	50	—

*5 Bundles of 10 – sold in carton quantities only

CAT. #	DESCRIPTION	CU. IN. (CM ³)	STD. PKG.	BAR Code
4-11/16	" Square Single D	evice a	nd Tile	Covers
837	Raised 1/2"	3.5 (57.3)	25	—
8837	Raised 1/2"	3.5 (57.3)	25	
843	Raised 5/8"	4.5 (73.7)	25	
838	Raised 3/4"	5.5 (90.1)	25	_
839	Raised 1"	7.5 (122.9)	25	—
842	Raised 1-1/4"	9.5 (155.6)	25	—
898	Raised 1-1/2"	11.0 (180.2)	20	—
899	Raised 2"	16.0 (262.2)	20	

4-11/16" SQUARE COVERS AND PARTITIONS



841



818

855, 859

911-16, 911-17





829



835





885



706RAC, 707RAC 708, 709

APPLICATIONS

- RACO[®] 4-11/16" raised device covers are for mounting switches or receptacles
- Raised fixture covers are used where fixtures will be installed
- Low voltage partitions may be added to conduit-type boxes to divide power from voice/data
- Partitions must be used with raised covers

PRODUCT FEATURES

- Red boxes, covers and extensions for dedicated life safety alarm circuits
- Partition divides 4" square boxes into two compartments
- Use partitions with two-device covers which have a slot for the partition
- Partition is scored so it can be broken at the proper depth of box and cover combination
- Helpful hint: Assemble the box with the partition in place before breaking off at the scored tab. This will prevent you from breaking off more tab than needed

COMPLIANCE

• 🕒 LISTED

	CATALOG #	DESCRIPTION	CUBIC IN. (CM ³)	STD. PKG.	BAR ODE
	4-11/16" S	quare Two Device and Tile Covers			
	841	Raised 1/2"	5.5 (90.3)	25	
	818	Raised 5/8"	7.3 (119.6)	25	—
	840	Raised 3/4"	8.8 (144.2)	25	—
	819	Raised 1"	12.0 (196.6)	25	—
	820	Raised 1-1/4"	15.0 (245.8)	25	—
	885	Raised 1-1/2"	15.5 (254.0)	20	—
	855	Raised 5/8", For Life Safety Appliances & Emergency Exit Signs	8.3 (136.0)	25	—
	859	Raised 1-1/4", For Life Safety Appliances & Emergency Exit Signs	16.0 (262.0)	12	—
	911-16	Raised 5/8", For Life Safety Appliances & Emergency Exit Signs, Painted Red	8.3 (136.0)	25	
	911-17	Raised 1-1/4", For Life Safety Appliances & Emergency Exit Signs, Painted Red	16.0 (262.0)	12	

CAT. #	DESCRIPTION	CUBIC INCHES (CM ³)	RECOMMENDED Ceiling fan (Dynamic) LBS.	FIXTURE	STD. PKG.	BAR Code
4-11/16	" Square Fixture Covers					
829	Raised 1/2", Open, Ears 2-3/4" O.C.	3.0 (49.6)	No	50	25	
835	Raised 5/8", Open, Ears 2-3/4" O.C.	4.0 (65.5)	No	50	25	

CAT. #	DESCRIPTION	STD. PKG.	BAR CODE
Low Vo	tage Partitions* for 1-1/2" Depth Boxes and 2-Device Covers		
706RAC	Fits 1/4", 1/2", 3/4" or 1" Cover Depth (#777, 778, 8778, 779, 8779, 780)	25	
708	Fits 1-1/4", 1-1/2" or 2" Cover Depth (#781, 8781, 795, 796)	25	
Low Vo	tage Partitions* for 2-1/8" Depth Boxes and 2-Device Covers		
707RAC	Fits 1/4", 1/2", 3/4" or 1" Cover Depth (#777, 778, 8778, 779, 8779, 780)	25	—
709	Fits 1-1/4", 1-1/2" or 2" Cover Depth (#781, 8781, 795, 796)	25	_

*Low voltage partitions are not UL Listed

Boxes, covers, and partitions must be ordered separately.

For 1-1/2" and 2-1/8" deep boxes with 5/8" cover, partition not available.

Partitions are usable but not UL listed for 4-11/16" sq. box.



4-11/16" SQUARE EXPOSED WORK COVERS



856



878



972



857

887

979



858

888

881RAC



870RAC



959



876

APPLICATIONS

 RACO[®] surface covers are used to support switches or receptacles in areas where the box is surface mounted or positioned in exposed work applications

PRODUCT FEATURES

- RACO[®] exposed work covers include required hardware for mounting the receptacle(s)
- RACO[®] Exposed work covers meet the requirements of the 2020 NEC Article 250.146 (A). No bonding jumper is required for covers with:
 - (1) Crushed corners
 - (2) Two or more device attachment fasteners that are permanent with thread-locking, screws, or nut-locking means
 (3) A lockwasher or equivalent
- Hardware and cover are packed in a poly-bag with printed catalog number, compliances and installation instructions

COMPLIANCE

• 🕀 LISTED

HUBBELL

CATALOG #	DESCRIPTION	CUBIC IN. (CM3)	STD. PKG.	BAR CODE	
4-11/16" Exposed Work Covers					
856	1 Decorator device or GFCI	10.3 (168.7)	10	1111111	
857	2 Decorator devices or GFCI	10.3 (168.7)	10	1111111	
858	1 Toggle Switch and 1 GFCI	10.3 (168.7)	10	1111111	
870RAC	1 Toggle Switch	10.3 (168.7)	10		
878	30-50A Receptacle 2.141" Dia.	10.3 (168.7)	10	1111111	
887	20A Receptacle 1.594" Dia.	10.3 (168.7)	10	1111111	
888	30-60A Receptacle 2.625" Dia.	10.3 (168.7)	10	1111111	
959	1 Duplex and 1 GFCI	10.3 (168.7)	10	1111111	
972	1 Duplex Receptacle	10.3 (168.7)	10	1111111	
979	2 Duplex Receptacles	10.3 (168.7)	10	1111111	
881RAC	2 Toggle Switches	10.3 (168.7)	10		
876	1 Toggle Switch and 1 Duplex Receptacle	10.3 (168.7)	10		

RACO BOXES, COVERS AND ACCESSORIES

LIFE SAFETY SUPPORT PRODUCTS - IMMEDIATE IDENTIFICATION



911-9



911-6



911-12



911-3





911-15



911-2



(CAT. #	DESCRIPTION	CUBIC INCHES (CM ³)	KNOCKOUTS Sides Bottom Conduit Conduit		STD. PKG.	BAR Code
Life Safety Steel Wall Boxes and Extension Rings – Painted Red							
ę	911-9	1-1/2" Depth, Welded, 4" Square	21.0 (344.1)	(8) 1/2", (4) TKO	(2) 1/2", 2 TKO	50	—
ę	911-6	1-1/2" Depth, 4" Square, Drawn Extension Ring	22.5 (368.7)	(8) 1/2", (4) 3/4"	—	50	
9	11-12	2-1/8" Depth, Welded, 4-11/16" Square	42.0 (688.2)	(12) TKO	(1) 1/2", (3) TKO	25	_
ę	911-3	2-1/8" Depth, Welded, 4" Square	30.3 (496.5)	(8) 1/2", (4) TKO	(3) 1/2", 2 TKO	25	_
ę	911-4	2-1/8" Depth, Welded, 4" Square, FM Bracket	30.3 (496.5)	(6) 1/2", (3) TKO	(3) 1/2", 2 TKO	25	—
9	11-15	3-1/4" Depth Back Box, Welded, 4-11/16" Square	66.7 (1093.0)	(2) 1/2" - 3/4" TKO, (2) 1" - 1-1/4"TKO, (2) 1" - 2" Conc. KO	(2) 3/4"- 1" TKO, (2) 1/2" KO	10	
ę	911-2	3-1/2" Depth, Welded, 3-3/4" Square	45.0 (737.4)	(12) 1/2"-3/4" Concentric	(4) 1/2"-3/4" Concentric	25	_
ļ	911-1	3-1/2" Depth, Welded, 3-3/4" Square, FM Bracket	45.0 (737.4)	(10) 1/2"-3/4" Concentric	(4) 1/2"-3/4" Concentric	10	

APPLICATIONS

 RACO[®] Red boxes and covers allow inspector or building owner to immediately identify alarm/fire or life safety systems

PRODUCT FEATURES

- 911-2, 911-1 boxes have 3-3/4" opening in wall that allows for a margin of error when using a standard 4" square cover
- 911-15 accepts all 4-11/16" square covers and mudrings

COMPLIANCE

• 🕒 LISTED

A35

LIFE SAFETY SUPPORT PRODUCTS - IMMEDIATE IDENTIFICATION



911-16, 911-17

APPLICATIONS

 RACO[®] Red boxes and covers allow inspector or building owner to immediately identify alarm/fire or life safety systems

PRODUCT FEATURES

• Red boxes, covers and extensions for dedicated life safety alarm circuits

COMPLIANCES

• CUU us LISTED












911-11

CATALOG #	DESCRIPTION	CUBIC IN. (CM ³)	STD. PKG.	BAR CODE	
Life Safety Steel Wall Boxes Covers					
911-16	4-11/16" Sq. x 4" Sq. Adapter, 5/8" Raised, Painted Red	8.3 (136.0)	25		
911-17	4-11/16" Sq. x 4" Sq. Adapter, 1-1/4" Raised, Painted Red	16.0 (262.0)	12	—	
855	4-11/16" Sq. x 4" Sq. Adapter, 5/8" Raised	8.3 (136.0)	25	—	
859	4-11/16" Sq. x 4" Sq. Adapter, 1-1/4" Raised	16.0 (262.0)	12	—	
911-8	4" Sq., Flat Blank Cover, Painted Red		50	—	
911-11	4-11/16" Sq., Flat Blank Cover, Painted Red		50	_	



206RAC, 8206RAC

DESCRIPTION	STD. PKG.	BAR CODE		
Low Voltage Box Partition				
Box Partition for RETRO-RING® and 1-1/2" Depth, 4" Sq. Box	25			
Box Partition for RETRO-RING® and 2-1/8" Depth, 4" Sq. Box	25	_		
Steel Wall Box Mounting Brackets				
Old Work, 4" Sq. Box Mounting of Life Safety Support	20	_		
Old Work, 4" Sq. Box Mounting of One or Two Device Applications	20			
Old Work, 4" Sq. Box Mounting of One or Two Device Applications	10			
Old Work, 4" Sq. Box Mounting of Life Safety Support, Painted Red	20	_		
	e Box Partition Box Partition for RETRO-RING® and 1-1/2" Depth, 4" Sq. Box Box Partition for RETRO-RING® and 2-1/8" Depth, 4" Sq. Box Steel Wall Box Mounting Brackets Old Work, 4" Sq. Box Mounting of Life Safety Support Old Work, 4" Sq. Box Mounting of One or Two Device Applications Old Work, 4" Sq. Box Mounting of One or Two Device Applications	e Box Partition Box Partition for RETRO-RING® and 1-1/2" Depth, 4" Sq. Box 25 Box Partition for RETRO-RING® and 2-1/8" Depth, 4" Sq. Box 25 Steel Wall Box Mounting Brackets 25 Old Work, 4" Sq. Box Mounting of Life Safety Support 20 Old Work, 4" Sq. Box Mounting of One or Two Device Applications 20 Old Work, 4" Sq. Box Mounting of One or Two Device Applications 10		

*Low voltage partitions are not UL Listed

Boxes, covers, and partitions must be ordered separately.

Partitions are usable but not UL listed for 4-11/16" sq. box.

APPLICATIONS

- Low voltage partitions may be added to conduit-type boxes to divide power from voice/data
- Partitions must be used with raised covers
- RACO[®] RETRO-RING[®] is used to position any depth, 4" square steel junction box in a sheet rock covered wall cavity
- Use 205RAC is used in old work life safety appliance installations
- 206RAC is used in old work installations where one or two devices are required

PRODUCT FEATURES

- RACO[®] RETRO-RING[®] works in 3/8" to 1-1/2" thick wall or ceiling applications
- Small footprint is covered by most popular life safety devices
- Steel old work wings allow for secure mounting of box and devices to wall
- Includes one wall template per carton
- 206RAC allows for installation of steel low voltage partition for power/data applications. One or two devices mount directly to 206RAC

COMPLIANCE

• 🕀 LISTED

SQUARE BOXES AND COVERS

LARGE CAPACITY BOXES FOR AUDIO, VIDEO, POWER AND DATA











CAT. #	DESCRIPTION	CUBIC INCHES (CM ³)	KNOCKI Sides conduit	DUTS Bottom Conduit	STD. PKG.	BAR Code
4-11/16	" Large Capacity Steel Wa	all Boxes	s, 3-1/4" Deep – We	Ided with Conduit KC)'s	
260	Raised Ground	66.7 (1093)	(2) 1/2" - 3/4" TKO, (2) 1" - 1-1/4"TKO, (2) 1" - 2" Conc. KO	(2) 3/4"- 1" TKO, (2) 1/2" KO	10	_
260H	Raised Ground, H Bracket For Side Support	66.7 (1093)	(2) 1/2" - 3/4" TKO, (2) 1" - 1-1/4"TKO, (2) 1" - 2" Conc. KO	(2) 3/4"- 1" TKO, (2) 1/2" KO	10	
263	Raised Ground	113.3 (1856.6)	 (6) 1/2"- 3/4" TKO, (2) 3/4" - 1" TKO, (2) 1"- 1-1/4"TKO, (2) 1" - 2" Conc. KO 	(2) 1/2"-3/4" TKO, (2) 3/4"- 1" TKO, (2) 1"- 1-1/4" TKO	6	—
3-3/4" \$	quare Large Capacity Ste	el Wall I	Boxes, 3-1/2" Deep	- Welded with Cond	luit KO	's
256	_	45.0 (737.4)	(12) 1/2"-3/4" Concentric	(4) 1/2"-3/4" Concentric	25	
255	FM Bracket	45.0 (737.4)	(10) 1/2"-3/4" Concentric	(4) 1/2"-3/4" Concentric	10	



APPLICATIONS

256

 RAC0[®] Large capacity boxes are used for audio, video, data and power applications providing ample space for Cat 6A and fiber optic cable bends

260 PRODUCT FEATURES

- Large capacity design measures 4-11/16" H x 4-11/16" W x 3-1/4" D
- Accepts standard 4-11/16" square device and flat covers
- Ground screws provided

263 PRODUCT FEATURES

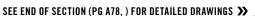
- Large capacity design measures 4-11/16" H x 7-3/4" W x 3-1/4" D
- Accepts standard 4" square device and flat covers or 792, 793, 794 3-gang device covers
- Built-in tabs allow for spanner bars
- Includes 1/2" thru 2" knockouts
- Accepts 981 voltage partition (UL Listed)
- Ground screws provided

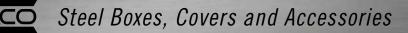
255 AND 256 PRODUCT FEATURES

- Large capacity design measures 3-3/4" H x 3-3/4" W x 3-1/2" D
- Accepts standard 4" square device and flat covers

COMPLIANCE







SQUARE BOXES AND COVERS

APPLICATIONS

- RACO[®] AV Wall Boxes provide an ideal solution for in-wall applications requiring data, AV and power
- Perfect for Category 6 and 6A fiber optic cables that require a larger bend radius
- Designed to install independently or ganged together to support multiple devices
- Accommodates industy standard wallplates

PRODUCT FEATURES

- 2-gang or 3-gang
- Knockouts from 1/2" up to 2"
- 4" depth accepts any device
- Concentric 1/2"-3/4" knockouts for pre-connectorized AV cables
- Eccentric 1/2"- 3/4" knockouts
- Raised ground provision in each gang
- Accepts low voltage partition
- NEMA spaced device mounting, accepts industry standard wallplates
- · Adjustable stud mounting brackets built in to accommodate different stud and sheetrock thickness
- Adjustable far side support
- Suitable for masonry application

COMPLIANCE

• (h) LISTED

APPLICATIONS

- RAC0[®] Large capacity boxes are used for audio, video, data and power applications providing ample space for Cat 6A and fiber optic cable bends
- 792, 793 and 794 covers are solely for RACO® 263 data box. The 3-gang raised covers are 5/8", 3/4" and 1-1/4" raised respectively
- 855 is designed to reduce 4-11/16" square box to 4" sq. box openings

PRODUCT FEATURES

- Use with standard 4" square single or double mudrings or 3 gangs special covers (263)
- 855 provides flush mounting of lighting controllers, exit signs and life safety appliances
- Accepts UL Listed Voltage Partition, Cat. No. 981

COMPLIANCE

• (\L) LISTED

HUBBELL


AV WALL BOXES





		CUBIC		KNOCKOUTS					
CAT. #	DESCRIPTION	INCHES (CM ³)	TOP	воттом	BACK	STD. PKG.	BAR Code		
" Deep	, Gangable AV Wall	Boxes –	For Data and P	lower					
985	2-gang, 2" KO	54 (884.9)	(2)1/2", (2)1/2"- 3/4" TKO	(1) 1", 1-1/4", 1-1/2", 2	(2)1/2" - 3/4" TKO	10			
986	3-gang, 2"	79 (1294.5)	(3)1/2", (3)1/2"- 3/4" TKO	(1)1/2", (1)1/2"- 3/4" TKO, (1)1", 1-1/4" - 1-1/2", 2"	(3) 1/2" - 3/4" TKO	6			
989	Low voltage partition	_		_		25			


COVERS AND PARTITIONS FOR LARGE CAPACITY BOXES



CAT. #	DESCRIPTION	CUBIC IN. (CM ³)	FITS CAT. #	STD. PKG.	BAR Code
3-Gan	g Raised Device Covers – For 263 Box				
792	5/8" Raised	10.3 (168.8)	263	10	—
793	3/4" Raised	12.7 (208.1)	263	10	—
794	1-1/4" Raised	24.2 (396.6)	263	5	—
2-Gan	g Raised Device Cover – For 4-11/16" Box				
855	5/8" Raised, For Life Safety Appliances & Emergency Exit Signs	8.3 (136.0)	260 & 911-15	25	—
859	1-1/4" Raised, For Life Safety Appliances & Emergency Exit Signs	16.0 (262.0)	260 & 911-15	12	—
Voltag	ge Partition				
981	For 5/8", 3/4", 1-1/4" covers for 260, 260H, & 263 boxes	—	260 & 263	25	_

TRANSITION BOX AND COVER

DUGOUT TRANSITION BOX





CAT. #	SIZE	STD. PKG.	BAR CODE
STAB-IT [®] Connector			
989ST	STAB-IT [®] Connector (accepts 2 cables)	50	

APPLICATIONS

• RACO's Dugout box offers the quickest and easiest way to transition from flexible armored cable to conduit before entering the circuit panel. Specifically designed for commercial applications, the Dugout box builds on the popular concept of our Grand Slam box. This roomy rectangular model features plenty of space for wiring along with 21 of our built-in STAB-iT cable clamps, which hold up to 42 MC cables! Our unique clamps are field-proven to install up to 3X faster than traditional MC connectors. Four concentric knockouts are provided for either $\frac{1}{2}$ " or $\frac{3}{4}$ " conduit out to the circuit panel. For wall or ceiling mounting. The Dugout box offers more labor savings

and installation flexibility than any other transition box on the market.


PRODUCT FEATURES

- Designed for quick installation of flex, MC, MCI, MCI-A, AC and HCF cable
- STAB-IT[®] clamp has been tested at over 3X's faster than traditional MC connectors
- Cover included
- Accepts cable sizes from 14/2 up to 10/3 for most cable types
- UL Listed
- Designed and assembled in the USA

COMPLIANCE

• 🕀 LISTED

SQUARE BOXES AND COVERS



APPLICATIONS

• RACO's Grand Slam Box is used to terminate home runs, branch circuits and other electrical wiring. It features RACO's patent-pending built-in STAB-IT® clamps for MC, and is designed specifically for commercial applications.

PRODUCT FEATURES

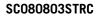
- Patented STAB-IT[®] clamp tested at over 3Xs faster than traditional MC connectors
- Use to install flex, MC, MCI, MCI-A, HFC, AC and EMT
- Ground bar included
- Concentric knockouts on side and back for easy access

COMPLIANCE

• (h) LISTED



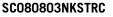






SC121204STRC







SC121204NKSTRC

CAT. #	DESCRIPTION	SIZE	KNOCKOUTS	BUILT-IN Stab-it® clamps	STD. PKG.	CU.IN Cap.	BAR Code
Grand Slam Box							
SC080803STRC	8" x 8" Junction Box (Surface Cvr. & Grnd. Bar Included)	8" x 8" x 3"	(12) 1/2" & 3/4" Concentric (5) 3/4" & 1" Concentric	4 (14/2 to 10/3) Up to 8 Cables	1	179	—
SC121204STRC	12" x 12" Junction Box (Surface Cvr. & Grnd. Bar Included)	12" x 12" x 4"	 (12) 1/2" & 3/4" Concentric (9) 3/4" & 1" Concentric (8) 1" & 1-1/4" Concentric 	6 (14/2 to 10/3) Up to 12 Cables	1	546	
SC080803NKSTRC	8" x 8" Junction Box (Surface Cvr. & Grnd. Bar Included)	8" x 8" x 3"	—	4 (14/2 to 10/3) Up to 8 Cables	1	179	—
SC121204NKSTRC	12" x 12" Junction Box (Surface Cvr. & Grnd. Bar Included)	12" x 12" x 4"	_	6 (14/2 to 10/3) Up to 12 Cables	1	546	—



HUBBELL

Flush Mount Cover (sold separately)




989ST

CAT. #	SIZE	STD. PKG.	BAR CODE
Flush Mount Cover			
SCF0808RC	8" x 8"	1	—
SCF1212RC	12" x 12"	1	
989ST	STAB-IT [®] Connector (accepts 2 cables) Works with all Grand Slam boxes	50	_

CEILING BOXES AND COVERS

CEILING FAN AND FIXTURE SUPPORT PRODUCTS



GORILLA-RING® 284

APPLICATIONS

 RAC0[®] Ceiling Support Boxes are specifically designed for ceiling fan and ceiling or wall light fixture support per NEC 314.27(C)

PRODUCT FEATURES

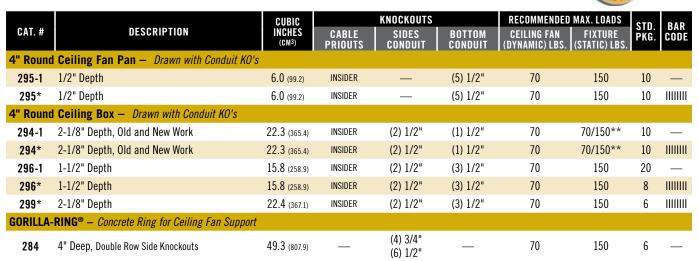
- 1/2" side knockouts (294, 294-1, 296, 296-1 and 299)
- No protruding ground screw or fan mounting screws allows easy installation
- #10-32, 1" long ceiling fan screws provided and provision for #8-32 fixture mounting screw (294-1, 294, 296-1, 296 and 299)
- Setback tab allows for easy box installation of different wall thickness (294-1, 294)
- Metal protection plate eliminates debris or damage to wiring
- Easy to follow instructions and mounting hardware included

GORILLA RING® CONCRETE RING APPLICATION

- Concrete rings are used with poured deck (floor) in high-rise construction
- GORILLA RING features mounting screws that allow for safe and secure mounting of any chandeliers, or lighting fixtures 150 lbs. or less
- Double row of KO's allow greater installation flexibility with a minimum of bends or offsets for working around reinforcing rods

COMPLIANCE

• 🕕 LISTED



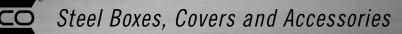
* Packaged in a stackable, individual chipboard display cartons. Sold in master carton quantities only.

Hubbell[®] RACO[®] does not break carton quantities on these items.

4714, THE INSIDER® will secure nonmetallic sheathed cable in 1/2" KO (See pg. B75).

** New work applications rated at 150 lbs. Old work applications rated at 70 lbs.

A41



CEILING FAN AND FIXTURE SUPPORT PRODUCTS

APPLICATIONS

- RACO[®] KWIK-BRACE[®] is a heavy-duty ceiling fan brace designed for new or existing construction where joists are accessible
- RACO[®] RETRO-BRACE[®] is intended for installations of heavy lighting fixtures or ceiling paddle fans in old work or new work applications

PRODUCT FEATURES

- KWIK-BRACE[®]
- Slides apart to accomodate joist spacing from 16" to 24", screws provided
- #10-32 ceiling fan screws provided and #8-32 ceiling fixture mounting provisions
- · Metal protection plate included
- Nail spurs for easy brace positioning
- · Easy installation, up front ground screws
- Easy to follow instructions and mounting hardware included

RETRO-BRACE[®]

- Adjustable for joist spacing from 16" to 24"
- Simple "tool free" expansion
- · Easy installation, up front gound screw
- #10-32 ceiling fan screws provided and #8-32 ceiling fixture mounting provisions
- Easy to follow instructions and mounting hardware included

COMPLIANCE

• (W) LISTED



939

		CUBIC	KNOCKOUTS			RECOMMENDED MAX. LOADS					
CAT. #	DESCRIPTION	INCHES	CABLE		BOTTOM	CEILING FAN (I	DYNAMIC) LBS.	FIXTURE (S	STD. PKG.	BAR Code	
		(CM3)	PRIOUTS	CONDUIT	CONDUIT	16" JOIST SPAN	24" JOIST SPAN	16" JOIST SPAN	24" JOIST SPAN	i nu.	
KWIK-BI	RACE [®] with Bo	<mark>x –</mark> New Cor	struction B	races for Lig	ghting Fixtu	res or Ceiling Fans	S				
926-1	1-1/2" Depth	15.8 (258.9)	INSIDER	—	(2) 1/2"	70	70	210	90	12	
926*	1-1/2" Depth	15.8 (258.9)	INSIDER	_	(2) 1/2"	70	70	210	90	6	
RETRO-E	BRACE® with B	ox — Remod	leling Kits fo	r Lighting F	ixtures or Ce	iling Fans					
936*	1-1/2" Depth	15.8 (258.9)	INSIDER	—	(2) 1/2"	70	35	110	50	6	
937*	2-1/8" Depth	22.4 (367.1)	INSIDER	—	(2) 1/2"	70	35	110	50	4	
939*	5/8" Depth	6.0 (98.4)	INSIDER	_	(2) 1/2"	70	35	110	50	6	

* Packaged in a stackable, individual chipboard display cartons. Sold in master carton quantities only. Hubbell[®] RACO[®] does not break carton quantities on these items. 4714, THE INSIDER[®] will secure nonmetallic sheathed cable in 1/2" KO (See pg. B74).

SEE END OF SECTION (PG A79) FOR DETAILED DRAWINGS ≫

CEILING BOXES AND COVERS

CEILING FAN AND FIXTURE SUPPORT PRODUCTS





APPLICATION

 GRID-BRACE[™] ceiling support assembly is specifically designed for ceiling fan or fixture support for suspended ceilings

PRODUCT FEATURES

- Heavy-duty GRID-BRACE[™] for 24" spans
- Turnbuckle and 4' chain section provided
- Yoke provided for threaded rod installation
- Mount box anywhere on sliding bracket
- Spacers provided for decorative ceiling tiles that are below the depth of metal grid for flush mounting of box
- #10-32 grade 5, 1" ceiling fan screws included
- Easy to follow instructions included

COMPLIANCE

• 🕕 LISTED

CAT. #	DESCRIPTION	CUBIC		KNOCKOUTS	RECOMMENDED	стп	BAR	
		INCHES (CM3)	SIDES	BOTTOM CONDUIT	CEILING FAN (Dynamic) LBS.	FIXTURE	PKG.	CODE
GRID-BR	ACE [™] For Suspended Ceilings, 2-1/8" Dee	p						
931	Ceiling Fan Support for Suspended Ceilings	22.3 (365.4)	(2) 1/2"	(2) Conc. 1/2" & 3/4"	70	70	4	







287

CEILING PANS



293, 8293

APPLICATION

• RACO[®] Ceiling Pans are used in the installation of ceiling or wall lighting fixtures

PRODUCT FEATURES

• Combination screw heads provide for faster installation

COMPLIANCE

• (I) LISTED

		CUBIC		KNOCKOUTS		RECOMMENDED	STD.	BAR	
CAT. #	DESCRIPTION	INCHES (CM ³)	CABLE Priouts	SIDES Conduit	BOTTOM Conduit	CEILING FAN (Dynamic) LBS.	FIXTURE (STATIC) LBS.	PKG.	CODE
3-1/2" R	ound Ceiling Pan – Drawn with Nonmetallic S	Sheathed Cab	le Clamps						
292	1/2" Depth	4.0 (65.5)	4	—	(1) 1/2"	No	50	50	—
8292	1/2" Depth	4.0 (65.5)	4	—	(1) 1/2"	No	50	25	
287	3/4" Depth	5.0 (81.9)	4		(1) 1/2"	No	50	50	
4" Round	d Ceiling Pan – Drawn with Conduit KO's								
293	1/2" Depth	6.0 (98.3)	—	—	(5) 1/2"	No	50	50	—
8293	1/2" Depth	6.0 (98.3)	_	_	(5) 1/2"	No	50	30	1111111



CEILING BOXES AND COVERS

ROUND OLD WORK PANS



APPLICATIONS

 Shallow old work pan design is ideal fo rmounting fixtures in existing walls or ceilings with obstructions that likit depth

PRODUCT FEATURES

- Ideal pans for remodeling, two sizes
- Only 1/2" deep
- Flange and bracket mounts to 1/2" or 5/8" drywall without stud

COMPLIANCE

• (UL) LISTED



290




297

CAT. #	DESCRIPTION	CUBIC INCHES (CM ³)	KNOCKOUTS	STD. PKG.	RECOMMENDED MAX. Support loads (fixture)	BAR CODE
Round	, Old Work Pans – For Mounting Fixtures					
290	3-1/2" Old Work Pan Box	3.8 (63.0)	2, 1/2"	10	6 Lbs.	
297	4" Old Work Pan Box	6.0 (98.4)	4, 1/2"	10	6 Lbs.	



A44





APPLICATIONS

• RACO[®] Octagon Boxes are used in the installation of ceiling or wall lighting fixtures

PRODUCT FEATURES

- Combination screw heads provide for faster installation
- Reference the Box Selection section in the front of this catalog for complete description of bracket types and features. Reference Table A7 for cable ranges

COMPLIANCE

• (UL) LISTED

		CUBIC		KNOCKOUTS		RECOMMENDED MAX. LOADS		етп	BAR	
CAT. #	DESCRIPTION	INCHES (CM ³)	CABLE Priouts	SIDES Conduit	BOTTOM Conduit	CEILING FAN (Dynamic) LBS.	FIXTURE (STATIC) LBS.	PKG. C		
3-1/2" Octagon Box, 1-1/2" Deep – Drawn with Nonmetallic Sheathed Cable Clamps										
112	—	11.8 (193.4)	4	(2) 1/2"	(1) 1/2"	No	50	25		
119	TS Bracket, 1/2"	11.8 (193.4)	4	(1) 1/2"	(1) 1/2"	No	50	25		



110



CEILING BOXES AND COVERS

APPLICATIONS

- RACO[®] Octagon Boxes are used in the installation of ceiling or wall lighting fixtures
- Extension rings provide a means for adding additional cubic capacity or as an outlet box for surface conduit

PRODUCT FEATURES

 Combination screw heads provide for faster installation

COMPLIANCE

• (UL) LISTED

				KNOCKOUTS		RECOMMENDED	MAX. LOADS	етп	BAR
CAT. #	DESCRIPTION	INCHES (CM ³)	CABLE Priouts	SIDES Conduit	BOTTOM Conduit	CEILING FAN (Dynamic) LBS.	FIXTURE	PKG	CODE
3-1/2"	Octagon Box, 1-1/2" Deep — Drawn with Cond	uit KO's							
110	—	11.8 (193.4)	—	(4) 1/2"	(1) 1/2"	No	50	25	
3-1/2"	Octagon Extension Ring, 1-1/2" Deep – Dra	wn with Cond	luit KO's						
111	_	11.8 (193.4)	—	(4) 1/2"	_	No	_	25	

A45



4" OCTAGON BOXES AND EXTENSION RINGS – DRAWN WITH CONDUIT KO'S

APPLICATIONS

- RACO[®] Octagon Boxes are used in the installation of ceiling or wall lighting fixtures
- Extension rings provide a means for adding additional cubic capacity or as an outlet box for surface conduit

PRODUCT FEATURES

- Combination screw heads provide for faster installation
- Reference the Box Selection section in the front of this catalog for complete description of bracket types and features
- · Fixture bar hanger allows box to be located anywhere along length of bar

COMPLIANCE

• (U) LISTED

CAT. #

125

8125


126

127

Raised Ground

Raised Ground

Raised Ground



STD.

PKG.

50

30

50

25

FIXTURE

(STATIC) LBS

50

50

50

50

BAR

CODE

1111111

KNOCKOUTS **RECOMMENDED MAX. LOADS** CUBIC DESCRIPTION INCHES SIDES BOTTOM **CEILING FAN** (CM3) CONDUIT CONDUIT (DYNAMIC) LBS. 4" Octagon Box, 1-1/2" Deep – Drawn with Conduit KO's 15.5 (254.0) (4) 1/2" (5) 1/2" No 15.5 (254.0) (4) 1/2" (4) 1/2" No 15.5 (254.0) (4) 3/4" (2) 1/2", (2) 3/4" No 15.5 (254.0) (2) 1/2", (2) 3/4" (2) 1/2", (2) 3/4" No Raised Ground, TS Bracket, 1/2" Setback 15.5 (254.0) (1) 1/2", (2) 3/4" (2) 1/2", (2) 3/4" No 15.5 (254.0) (4) 1/2" (5) 1/2" No 15.5 (254.0) (3) 1/2" (5) 1/2" No

127**TS** 50 25 158 J Bracket, 3/8" or 1/2" Setback 50 50 161 TS Bracket, 1/2" Setback 50 25 15.5 (254.0) TS Bracket, 1/2" Setback 161SP (3) 1/2" (5) 1/2" No 50 12 Raised Ground, Box with 14-1/4" to 22-1/2" 324 15.5 (254.0) (4) 1/2" (3) 1/2" 10* 25 No **Bar Hanger** 4" Octagon Extension Rings, 1-1/2" Deep – Drawn with Conduit KO's 128 15.5 (254.0) (4) 1/2" No 50 25 130 (2) 1/2", (2) 3/4" No 50 15.5 (254.0) 25 131RAC 15.5 (254.0) (4) 3/4" No 50 25 ____

* 10 lbs max. load recommended. UL Rated for 50 lbs on 16" centers.

SEE END OF SECTION (PG A80) FOR DETAILED DRAWINGS >>>

4" OCTAGON DEEP BOXES - DRAWN WITH CONDUIT KO'S



165

167



166



APPLICATIONS

 RACO[®] Octagon Boxes are used in the installation of ceiling or wall lighting fixtures

PRODUCT FEATURES

- Combination screw heads provide for faster installation
- Reference the Box Selection section in the front of this catalog for complete description of bracket types and features

COMPLIANCE




		CUBIC	KNOC	KOUTS	RECOMMENDED	MAX. LOADS	етп	BAR
CAT. #	DESCRIPTION	INCHES (CM ³)	SIDES Conduit	BOTTOM Conduit	CEILING FAN (Dynamic) LBS.	FIXTURE (STATIC) LBS.	PKG.	CODE
4" Octag	on Box, 2-1/8" Deep – Drawn with Conduit KO's							
165	—	21.5 (352.3)	(4) 1/2"	(5) 1/2"	No	50	50	
166	—	21.5 (352.3)	(4) 3/4"	(3) 1/2", (2) 3/4"	No	50	50	—
167	—	21.5 (352.3)	(2) 1/2", (2) 3/4"	(3) 1/2", (2) 3/4"	No	50	25	—
167TS	TS Bracket, 1/2" Setback	21.5 (352.3)	(1) 1/2", (2) 3/4"	(3) 1/2", (2) 3/4"	No	50	25	_

4" OCTAGON BOXES – DRAWN WITH ARMORED CABLE / METAL CLAD / FLEX CLAMPS



153



325, 8325



APPLICATIONS

• RACO[®] Octagon Boxes are used in the installation of ceiling or wall lighting fixtures

PRODUCT FEATURES

- RACO[®] offers a variety of labor saving mounting brackets that allow for easy positioning of box along studs or joists
- Reference the Box Selection section in the front of this catalog for complete description of bracket types and features
- Fixture bar hanger allows box to be located anywhere along length of bar

COMPLIANCE

(U) LISTED


		CUBIC	KNOCKOUTS			RECOMMENDED	STD.	BAR	
CAT. #	DESCRIPTION	INCHES (CM ³)	CABLE Priouts	SIDES Conduit	BOTTOM Conduit	CEILING FAN (Dynamic) LBS.	FIXTURE	PKG	CODE
4" Octag	;on Box, 1-1/2" Deep — Drawn with Armored C	Cable/Metal C	lad/Flex Clam	<i>)S</i>					
153	—	15.5 (254.0)	4	(2) 1/2"	(1) 1/2"	No	50	25	
155	TS Bracket, 1/2" Setback	15.5 (254.0)	4	(1) 1/2"	(1) 1/2"	No	50	50	
157	J Bracket, 3/8" or 1/2" Setback	15.5 (254.0)	4	(2) 1/2"	(1) 1/2"	No	50	50	
325	Box with 14-1/4" to 22-1/2" bar hanger	15.5 (254.0)	4	(2) 1/2"	—	No	10*	25	_
8325	Box with 14-1/4" to 22-1/2" bar hanger	15.5 (254.0)	4	(2) 1/2"	_	No	10*	25	

* 10 lbs max. load recommended. UL Rated for 50 lbs on 16" centers.

SEE END OF SECTION (PG A80) FOR DETAILED DRAWINGS >>>



4" OCTAGON BOXES – DRAWN WITH NONMETALLIC SHEATHED CABLE CLAMPS



APPLICATIONS

 RACO[®] Octagon Boxes are used in the installation of ceiling or wall lighting fixtures

PRODUCT FEATURES

- RACO[®] offers a variety of labor saving mounting brackets that allow for easy positioning of box along studs or joists
- Reference the Box Selection section in the front of this catalog for complete description of bracket types and features
- Fixture bar hanger allows box to be located anywhere along length of bar
- Combination screw heads provide for faster installation

COMPLIANCE



		CUBIC		KNOCKOUTS		RECOMMENDED	MAX. LOADS	STD.	BAR
CAT. #	DESCRIPTION	INCHES (CM ³)	CABLE Priouts	SIDES Conduit	BOTTOM Conduit	CEILING FAN (Dynamic) LBS.	FIXTURE (STATIC) LBS.		CODE
4" Octag	<mark>gon Box, 1-1/2" Deep</mark> — Drawn with Nonmeta	llic Sheathed	Cable Clamps						
146	—	15.5 (254.0)	4	(2) 1/2"	(1) 1/2"	No	50	25	
145	Side holes, 1/8" and 1/4"	15.5 (254.0)	4	(2) 1/2"	(1) 1/2"	No	50	50	
150	Plaster Ears	15.5 (254.0)	4	(2) 1/2"	(1) 1/2"	No	50	25	
160	J Bracket, 3/8" or 1/2" Setback	15.5 (254.0)	4	(2) 1/2"	(1) 1/2"	No	50	25	
164	TS Bracket, 1/2" Setback	15.5 (254.0)	4	(1) 1/2"	(1) 1/2"	No	50	25	
326	Box with 14-1/4" to 22-1/2" bar hanger	15.5 (254.0)	4	(2) 1/2"	—	No	10*	25	
8326	Box with 14-1/4" to 22-1/2" bar hanger	15.5 (254.0)	4	(2) 1/2"	—	No	10*	25	
4" Octag	gon Box, 2-1/8" Deep — Drawn with Nonmeta	llic Sheathed	Cable Clamps						
175	—	21.5 (352.3)	4	(2) 1/2"	(1) 1/2"	No	50	25	
176	J Bracket, 5/8" Setback	21.5 (352.3)	4	(2) 1/2"	(1) 1/2"	No	50	25	
177	TS Bracket, 1/2" Setback	21.5 (352.3)	4	(1) 1/2"	(1) 1/2"	No	50	25	—

www.hubbell.com/raco/en

* 10 lbs max. load recommended. UL Rated for 50 lbs on 16" centers.

ROUND COVERS FOR 3-1/2" AND 4" OCTAGON BOXES



703, 8703-5



894KH



727, 732, 737

APPLICATION

- Covers are used to close an outlet box
- Raised covers are used for mounting lighting fixtures

PRODUCT FEATURES

- Combination screw heads provide for faster installation
- Swivel cover restricted to 20° swing from vertical
- KWIK-HANG[®] allows easy installation of high bay lighting fixtures. Fixture rests in position while wiring is completed

COMPLIANCE

• (I) LISTED

CAT. #	DESCRIPTION	CUBIC INCHES (CM3)	RECOMMENDED Ceiling fan (Dynamic) LBS.	FIXTURE	STD. PKG.	BAR Code
3-1/2" R	ound Cover					
703	Flat, 1/2" KO In Center	—	No	—	25	
8703-5*	Flat, 1/2" KO In Center	—	No	—	50	
3-1/2" o	r 4" Swivel Fixture, Support Cove	ers				
894KH	Kwik-Hang® , For 4" Octagon Boxes, 1/2" or 3/4" Conduit	—	No	50	25	
4" Round	d Raised Cover					
737	Raised 1/2", Open, Ears 2-3/4" O.C.	3.3 (54.1)	No	50	25	
727	Raised 5/8", Open, Ears 2-3/4" O.C.	3.8 (62.2)	No	50	25	
732	Raised 1", Open, Ears 2-3/4" O.C.	6.5 (106.5)	No	50	25	_

*5 Bundles of 10 – sold in carton quantities only



OCTAGON AND ROUND COVERS



CATALOG #	DESCRIPTION	PKG. TYPE	STD. PKG.	BAR CODE
4" Octago	n and Round Covers			
722	Flat, blank	—	50	
8722-5*	Flat, blank	_	50	1111111
724	Flat, 1/2" KO	—	25	
8724-5*	Flat, 1/2" KO	_	50	1111111
725	Flat, 3/4" KO	—	25	
729	Flat, toggle switch		50	1111111
731	Flat, duplex receptacle	—	25	1111111
8731-5*	Flat, duplex receptacle	_	50	1111111
5" Round	Steel Closure Plates			
5652-1	Off-white, screw and universal mount strap	Shrink	10	—
5653-1	Off-white, (2) 8-32 screws, direct mount to fixture outlet box	Shrink	10	—
5654-1	Off-white, fixture stud and universal mount strap	Shrink	10	—

APPLICATIONS

- Covers are used to close an outlet box
- Switches or receptacles may be installed into octagon boxes by using covers 729 or 731

PRODUCT FEATURES

• 5" round covers feature state-of-the-art powder coat paint finish which provides a light texture finish and scratch resistance

COMPLIANCE

• (U) LISTED

*5 Bundles of 10 – sold in carton quantities only

HANDY BOXES

SINGLE DEVICE HANDY BOXES AND EXTENSION RINGS



650, 8650, **650CSA**



660, 8660







661, 661SP

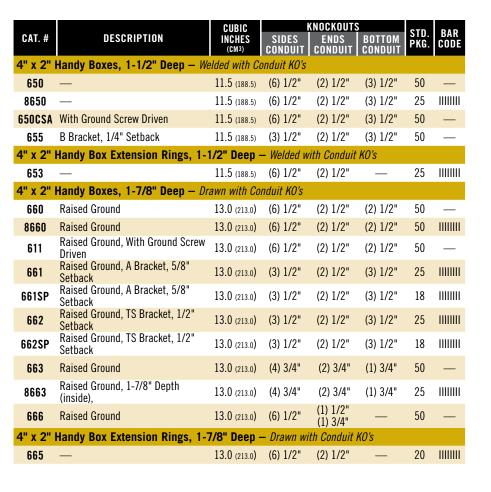






611

665



APPLICATIONS

- RACO[®] Handy boxes, also called utility boxes, are used for convenience outlets, switch boxes or small junction boxes
- They are popular for exposed work applications (surface mounted wiring)
- The NEC requires that surface-mounted wiring be enclosed with a protective covering such as EMT conduit

PRODUCT FEATURES

• Reference the Box Selection section in the front of this catalog for complete description of bracket types and features

COMPLIANCE

(UL) LISTED

HUBBELL

All RACO UL listed steel boxes are acceptable for use in 2 hr. fire rated floorceiling and roof-ceiling assemblies, as well as 2 hr. fire rated bearing and non-bearing wood stud and steel stud walls. For additional information consult Fire Resistance Ratings ANSI/UL 263, Sec. III-6

HANDY BOXES

SINGLE DEVICE HANDY BOXES AND COVERS



670RAC, 8670



0

C

861



678



865





880





862







CUBIC INCHES KNOCKOUTS STD. BAR CAT. # DESCRIPTION SIDES ENDS BOTTOM PKG. CODE CONDUIT (CM3) CONDUIT CONDUIT 4" x 2" Handy Boxes, 2-1/8" Deep - Welded with Conduit KO's 16.5 (270.4) (6) 1/2" (2) 1/2" (3) 1/2" 50 670RAC 8670 16.5 (270.4) (6) 1/2" (2) 1/2" (3) 1/2" 25 ____ 674 16.5 (270.4) (4) 3/4" (2) 3/4" (2) 3/4" 50 678 TS Bracket, 1/2" Setback 16.5 (270.4) (3) 1/2" (2) 1/2" (3) 1/2" 25 671 A Bracket, 5/8" Setback 16.5 (270.4) (3) 1/2" (2) 1/2" (3) 1/2" 50 3-3/4" x 1-9/16" Industrial Handy Box and Cover – Drawn with Conduit KO's 640 1-1/2" Depth 7.3 (119.6) (6) 1/2" (2) 1/2" (3) 1/2" 50 50 880 Blank Cover with Captive Screws

CATALOG #	DESCRIPTION	STD. PKG.	BAR CODE
4" x 2" Ha	ndy Box Covers – 2-5/16" Wide x 4-3/16" Length		
860	Blank	25	
860RD	Blank, Red	25	
861	1/2" KO, Centered	25	
862	GFCI	25	
865	Toggle Switch	25	
864	Duplex Receptacle	25	
863	Single Receptacle, 1.406" Dia.	25	
867	20A Receptacle, 1.594" Dia.	25	

APPLICATIONS

640

0

0

863

- RACO[®] Handy boxes, also called utility boxes, are used for convenience outlets, switch boxes or small junction boxes
- They are popular for exposed work applications (surface mounted wiring)
- The NEC requires that surface-mounted wiring be enclosed with a protective covering such as EMT conduit
- RAC0[®] Handy Box covers are used to close a Handy Box
- · Covers also may be used as single gang wall plates


PRODUCT FATURES

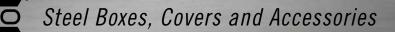
- Reference the Box Selection section in the front of this catalog for complete description of bracket types and features
- RACO[®] Handy Box covers are designed to match the contours of the box
- · Cover corners are rounded
- All covers have captive screws

COMPLIANCE

- (UL) LISTED
- All RACO UL listed steel boxes are acceptable for use in 2 hr. fire rated floorceiling and roof-ceiling assemblies, as well as 2 hr. fire rated bearing and non-bearing wood stud and steel stud walls. For additional information consult Fire Resistance Ratings ANSI/UL 263, Sec. III-6







HANDY BOXES

TWO DEVICE HANDY / SWITCH BOXES AND COVERS



680



681, 681SP



683, 683SP



685, 685SP





872



873

APPLICATIONS

- Installers can save time and cut installation costs with two gang switch boxes
- Larger capacity boxes are ideal for todays designs where there is a need to install two devices at one location
- Drawn boxes are ideal for exposed work applications (surface mounted wiring)

PRODUCT FEATURES

- 681, 685 bracketed boxes are set back 1/2" eliminating the need for a plaster ring
- Reference the Box Selection section in the front of this catalog for complete description of bracket and clamp types and features
- 871, 872 and 873 covers are unpainted and manufactured from pre-galvanized steel

COMPLIANCE

• (the listed

HUBBELL

 All RACO UL listed steel boxes are acceptable for use in 2 hr. fire rated floorceiling and roof-ceiling assemblies, as well as 2 hr. fire rated bearing and non-bearing wood stud and steel stud walls.
 For additional information consult Fire Resistance Ratings ANSI/UL 263, Sec. III-6

		CUBIC	KNOC	KOUTS	стп	DAD
CAT. #	0151		SIDES Conduit	BOTTOM Conduit	STD. PKG.	BAR Code
4" Squ	are Two Device Switch Boxes	, 2-1/8" De	ep – Drawn with	Conduit KO's		
680	—	30.3 (496.5)	(12) 1/2"	(5) 1/2"	25	
683	_	30.3 (496.5)	(8) 1/2", (4) 3/4"	(3) 1/2", (2) 3/4"	25	
683SP	_	30.3 (496.5)	(8) 1/2", (4) 3/4"	(3) 1/2", (2) 3/4"	10	
681	TS Bracket, 1/2" Setback	30.3 (496.5)	(9) 1/2"	(5) 1/2"	25	
681SP	TS Bracket, 1/2" Setback	30.3 (496.5)	(9) 1/2"	(5) 1/2"	8	
685	TS Bracket, 1/2" Setback	30.3 (496.5)	(6) 3/4"	(3) 1/2", (2) 3/4"	25	
685SP	TS Bracket, 1/2" Setback	30.3 (496.5)	(6) 3/4"	(3) 1/2", (2) 3/4"	8	
4" Squ	are – Two Device Wall Plates	5				
871	2 Toggle Switches, 1/4" Raised from Surface	—	—	—	25	
872	1 Duplex and 1 Toggle Switch, 1/4" Raised from Surface	—	_	_	25	
873	2 Duplex Receptacles, 1/4" Raised from Surface	—	_	—	25	

SEE END OF SECTION (PG A81) FOR DETAILED DRAWINGS ≫



SWITCH BOXES



400



503





509

420



508

504, 8504

500, 8500



3" x 2" SWITCH BOXES - WITH CONDUIT KO'S





APPLICATIONS

• RACO[®] Switch boxes are used to house wiring devices such as switches or outlets

PRODUCT FEATURES

- Reference the Box Selection section in the front of this catalog for complete description of bracket types and features
- Gangable switch boxes offer the option of constructing a box to hold two or more devices
- · Plaster ears allow box to be used in "old work" applications

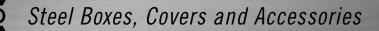
COMPLIANCE

- (UL) LISTED
- All RACO UL listed steel boxes are acceptable for use in 2 hr. fire rated floorceiling and roof-ceiling assemblies, as well as 2 hr. fire rated bearing and non-bearing wood stud and steel stud walls. For additional information consult Fire Resistance Ratings ANSI/UL 263, Sec. III-6



599

		CUBIC		KNOC	KOUTS		STD.	BAR
CAT. #	DESCRIPTION	INCHES (CM ³)	SIDES Conduit	ENDS Cable	ENDS Conduit	BOTTOM Conduit	PKG.	CODE
1-1/2"	Deep Switch Box – Gangable with Conduit KO's							
400	Plaster Ears	7.5 (122.9)	—	—	(2) 1/2"	(1) 1/2"	20	
2" Deep	Switch Box – Gangable with Conduit KO's							
420	Plaster Ears	10.0 (163.9)	(4) 1/2"	—	(2) 1/2"	(2) 1/2"	20	
2-1/2"	Deep Switch Box – Gangable with Conduit KO's							
500	Plaster Ears	12.5 (204.8)	(4) 1/2"		(2) 1/2"	(2) 1/2"	50	
8500	Plaster Ears	12.5 (204.8)	(4) 1/2"		(2) 1/2"	(2) 1/2"	25	
501	No Plaster Ears	12.5 (204.8)	(4) 1/2"		(2) 1/2"	(2) 1/2"	50	
503	Plaster Ears	12.5 (204.8)	(4) 1/2"		(2) 3/4"	(2) 1/2"	50	—
502	B Bracket, 5/8" Setback	12.5 (204.8)	(4) 1/2"		(2) 1/2"	(2) 1/2"	10	
504	TS Bracket, 1/2" Setback	12.5 (204.8)	(2) 1/2"		(2) 1/2"	(2) 1/2"	50	—
8504	TS Bracket, 1/2" Setback	12.5 (204.8)	(2) 1/2"		(2) 1/2"	(2) 1/2"	20	
505	TS Bracket, 1/2" Setback	12.5 (204.8)	(2) 1/2"		(2) 3/4"	(2) 1/2"	50	—
506	Old Work TIGERGRIP ^{®,} Plaster Ears	12.5 (204.8)	—		(2) 1/2"	(2) 1/2"	16	
509	Old Work, Plaster Ears	12.5 (204.8)			(2) 1/2"	(2) 1/2"	20	
2-1/2"	Deep Switch Box – Nongangable with Conduit KO's							
508	Old Work, 3/4" Sheet Rock Max., Plaster Ears	12.5 (204.8)	—	—	(2) 1/2"	—	20	
2-1/2"	Gangable Switch Box Partition – Divides boxes into co	ompartments						
599	For All 2-1/2" Deep Gangable Switch Boxes			—	—	_	20	



3" x 2" SWITCH BOXES - WITH CONDUIT KO'S

APPLICATIONS

 RACO[®] Switch boxes are used to house wiring devices such as switches or outlets

PRODUCT FEATURES

- Reference the Box Selection section in the front of this catalog for complete description of bracket types and features
- Gangable switch boxes offer the option of constructing a box to hold two or more devices
- Plaster ears allow box to be used in "old work" applications

COMPLIANCE

- 🕕 LISTED
- WAII RACO UL listed steel boxes are acceptable for use in 2 hr. fire rated floorceiling and roof-ceiling assemblies, as well as 2 hr. fire rated bearing and non-bearing wood stud and steel stud walls. For additional information consult Fire Resistance Ratings ANSI/UL 263, Sec. III-6







561



		CUBIC		KNOC	KOUTS		STD.	BAR
CAT. #	DESCRIPTION	INCHES (CM3)	SIDES Conduit	ENDS CABLE	ENDS Conduit	BOTTOM Conduit		CODE
2-3/4" D	eep Switch Box – Nongangable with Conduit KO's							
560	Plaster Ears	14.0 (229.4)	(4) 1/2"	—	(2) 1/2"	(2) 1/2"	25	
565	Plaster Ears	14.0 (229.4)	(4) 3/4"	—	(2) 3/4"	(2) 1/2"	50	
561	No Plaster Ears	14.0 (229.4)	(4) 1/2"	—	(2) 1/2"	(2) 1/2"	50	
562	TS Bracket, 1/2" Setback	14.0 (229.4)	(2) 1/2"	—	(2) 1/2"	(2) 1/2"	50	
3-1/2" D	eep Switch Box – Gangable with Conduit KO's							
590	Plaster Ears	18.0 (295.0)	(4) 1/2"	—	(4) 1/2"	(1) 1/2"	50	_
8590	Plaster Ears	18.0 (295.0)	(4) 1/2"	—	(4) 1/2"	(1) 1/2"	25	
591	Plaster Ears	18.0 (295.0)	(4) 3/4"	_	(4) 3/4"	(1) 1/2"	50	
592	No Plaster Ears	18.0 (295.0)	(4) 1/2"	—	(4) 1/2"	(1) 1/2"	50	—

SEE END OF SECTION (PG A82) FOR DETAILED DRAWINGS >>



3" x 2" SWITCH BOXES – WITH ARMORED CABLE / METAL CLAD / FLEX CLAMPS





518

524, 8524







523

APPLICATIONS

• RACO[®] Switch boxes are used to house wiring devices such as switches or outlets

PRODUCT FEATURES

- Gangable switch boxes offer the option of constructing a box to hold two or more devices
- Plaster ears allow box to be used in "old work" applications
- Reference the Box Selection section in the front of this catalog for complete description of clamp types and features

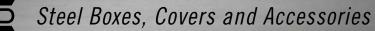
COMPLIANCE

- 🕕 LISTED
- All RACO UL listed steel boxes are acceptable for use in 2 hr. fire rated floorceiling and roof-ceiling assemblies, as well as 2 hr. fire rated bearing and non-bearing wood stud and steel stud walls.
 For additional information consult Fire Resistance Ratings ANSI/UL 263, Sec. III-6

		CUBIC		KNOC	KOUTS		OTD	DAD
CAT. #	DESCRIPTION	INCHES (CM3)	SIDES Conduit	ENDS CABLE	ENDS Conduit	BOTTOM Conduit	STD. PKG.	BAR Code
2" Deep	Switch Box – Gangable with Armored Cable/Metal Clac	d/Flex Clamps						
440	Plaster Ears	10.0 (163.9)	—	4	—	(1) 1/2"	50	—
2-1/2" D	eep Switch Box – Gangable with Armored Cable/Metal	Clad/Flex Clai	mps					
518	Plaster Ears	12.5 (204.8)	—	4	—	(1) 1/2"	25	
524	TS Bracket, 1/2" Setback	12.5 (204.8)	—	4	(2) 1/2"	(1) 1/2"	50	_
8524	TS Bracket, 1/2" Setback	12.5 (204.8)	—	4	(2) 1/2"	(1) 1/2"	50	
522	LB Bracket, 5/8" Setback	12.5 (204.8)	—	4	(2) 1/2"	(1) 1/2"	25	
523	Plaster Ears, Old Work, GRIPTITE®	12.5 (204.8)	—	4	—	(1) 1/2"	25	
2-1/2" D	eep Switch Box – Nongangable with Armored Cable/M	letal Clad/Flex	Clamps					
526	Plaster Ears, Old Work, 3/4" Sheet Rock Max.	12.5 (204.8)	—	4	—	_	20	
2-3/4" D	eep Switch Box – Gangable with Armored Cable/Metal	Clad/Flex Clai	mps					
570RAC	2-3/4" Depth, Plaster Ears	14.0 (229.4)	(4) 1/2"	4	(2) 1/2"	(1) 1/2"	50	
574	2-3/4" Depth, TS Bracket, 1/2" Setback	14.0 (229.4)	(2) 1/2"	4	(2) 1/2"	(1) 1/2"	25	
3-1/2" D	eep Switch Box – Gangable with Armored Cable/Metal	Clad/Flex Clai	mps					
600	Plaster Ears	18.0 (295.0)	(4) 1/2"	4	(2) 1/2"	(1) 1/2"	25	_
604	TS Bracket, 1/2" Setback	18.0 (295.0)	(4) 1/2"	4	(2) 1/2"	(1) 1/2"	25	

604

SEE END OF SECTION (PG A82) FOR DETAILED DRAWINGS ≫



3" x 2" STAB-IT® SWITCH BOXES - WITH ARMORED CABLE / METAL CLAD / FLEX CLAMPS

APPLICATION

For any job where flexible armored cable is being used.

PRODUCT FEATURES

- Designed for quick installation of flex, MC, MCI, MCI-A, AC, and HCF Cable
- Accepts cable sizes from 14/2 up to 10/3 for most cable types
- Available in 4" sq. 2-1/8" deep boxes with 1 or 2 *STAB-IT* connectors
- Each *STAB-IT* connector accommodates two cables
- Pre-installed 8" solid #12 pigtail for faster installation

COMPLIANCE

- 🕒 LISTED
- All RACO UL listed steel boxes are acceptable for use in 2 hr. fire rated floorceiling and roof-ceiling assemblies, as well as 2 hr. fire rated bearing and non-bearing wood stud and steel stud walls.
 For additional information consult Fire Resistance Ratings ANSI/UL 263, Sec. III-6





523S







518S





SEE END OF SECTION (PG A82) FOR DETAILED DRAWINGS >>>



SWITCH BOXES

3" X 2" SWITCH BOXES - WITH NONMETALLIC SHEATHED CABLE CLAMPS





445

410













APPLICATIONS

 RACO[®] Switch boxes are used to house wiring devices such as switches or outlets

PRODUCT FEATURES

- Beveled corner boxes are designed to prevent the clamp screws from protruding into back wall
- Reference the Box Selection section in the front of this catalog for complete description of bracket types and features
- Gangable switch boxes offer the option of constructing a box to hold two or more devices
- Plaster ears allow box to be used in "old work" applications

COMPLIANCE

- 🕕 LISTED
- All RACO UL listed steel boxes are acceptable for use in 2 hr. fire rated floorceiling and roof-ceiling assemblies, as well as 2 hr. fire rated bearing and non-bearing wood stud and steel stud walls.

For additional information consult Fire Resistance Ratings ANSI/UL 263, Sec. III-6

		CUBIC	CUBIC KNOCKOUTS							
CAT. #	DESCRIPTION	INCHES (CM ³)	SIDES Conduit	ENDS CABLE	ENDS Conduit	BOTTOM Conduit	STD. PKG.	BAR Code		
1-1/2" Deep Switch Box — Nongangable with Nonmetallic Sheathed Cable Clamps										
410	Plaster Ears	7.5 (122.9)	—	4	—	—	25			
2" Deep	Switch Box – Gangable with Nonmetallic Sheathed	Cable Clamps								
445	Plaster Ears	10.0 (163.9)	—	4	—	(1) 1/2"	50	—		
2-1/4"	Deep Switch Box — Gangable with Nonmetallic Shea	thed Cable Clamp	S							
471	One Screw, Plaster Ears	10.5 (172.1)	—	4	—	(1) 1/2"	25			
473	Level Bumps	10.5 (172.1)	—	4	(2) 1/2"	(1) 1/2"	20			
487	Old Work, TIGERGRIP®	10.5 (172.1)	—	4	—	(1) 1/2"	20			
2-1/2"	Deep Switch Box — Nongangable with Nonmetallic S	heathed Cable Cla	amps							
596	No Plaster Ears	12.5 (204.8)		4	(2) 1/2"	—	50	—		
545	Plaster Ears, Old Work, 3/4" Sheet Rock Max.	12.5 (204.8)	—	4	(2) 1/2"	—	20			
2-1/2"	Deep Switch Box – Gangable with Nonmetallic Shea	thed Cable Clamp	S							
519	Plaster Ears	12.5 (204.8)		4		(1) 1/2"	25			
528	Level Bumps	12.5 (204.8)	—	4	(2) 1/2"	(1) 1/2"	25			
529	LB Bracket, 5/8" Setback	12.5 (204.8)	_	4	(2) 1/2"	(1) 1/2"	20			
531	TS Bracket, 1/2" Setback	12.5 (204.8)	—	4	(2) 1/2"	(1) 1/2"	25			
540	B Bracket, 1/4" Setback	12.5 (204.8)	_	4	(2) 1/2"	(1) 1/2"	50	—		
517	Plaster Ears, Old Work, TIGERGRIP	12.5 (204.8)	_	4	_	(1) 1/2"	20			
512	Plaster Ears, Old Work	12.5 (204.8)		4		(1) 1/2"	20			

SEE END OF SECTION (PG A82) FOR DETAILED DRAWINGS ≫



3" X 2" SWITCH BOXES - WITH NONMETALLIC SHEATHED CABLE CLAMPS

APPLICATIONS

 RACO[®] Switch boxes are used to house wiring devices such as switches or outlets

PRODUCT FEATURES

- RACO[®] 355 and 8355 are extra wide for ease of GFCI installation
- Reference the Box Selection section in the front of this catalog for complete description of bracket types and features
- Gangable switch boxes offer the option of constructing a box to hold two or more devices
- Plaster ears allow box to be used in "old work" applications

COMPLIANCE

- (IL) LISTED
- 🔾 All RACO UL listed steel boxes are • acceptable for use in 2 hr. fire rated floorceiling and roof-ceiling assemblies, as well as 2 hr. fire rated bearing and non-bearing wood stud and steel stud walls. For additional information consult Fire Resistance Ratings ANSI/UL 263, Sec. III-6
















		CUBIC		KNOC	KOUTS		STD. PKG.	DAD
CAT. #	DESCRIPTION	INCHES (CM ³)	SIDES Conduit	ENDS CABLE	ENDS Conduit	BOTTOM Conduit		BAR Code
2-3/4" D	eep Switch Box – Gangable with Nonmetallic Shea	thed Cable Clamp	<i>s</i>					
567	Plaster Ears	14.0 (229.4)	(4) 1/2"	4	(2) 1/2"	(1) 1/2"	25	
564	TS Bracket, 1/2" Setback	14.0 (229.4)	(2) 1/2"	4	(2) 1/2"	(1) 1/2"	25	
2-27/32	" Deep Switch Box – Nongangable with Nonmetall	ic Sheathed Cable	Clamps					
355	S Bracket, Nails	15.8 (258.9)	—	4	—	(1) 1/2"	50	_
8355	S Bracket, Nails	15.8 (258.9)	—	4	—	(1) 1/2"	20	
3-1/2" D	eep Switch Box – Gangable with Nonmetallic Shea	thed Cable Clamp	S					
601	Plaster Ears	18.0 (295.0)	(4) 1/2"	4	(2) 1/2"	(1) 1/2"	25	—
8601	Plaster Ears	18.0 (295.0)	(4) 1/2"	4	(2) 1/2"	(1) 1/2"	25	
601G	Plaster Ears, With Ground Screw Driven	18.0 (295.0)	(4) 1/2"	4	(2) 1/2"	(1) 1/2"	25	
605	TS Bracket, 1/2" Setback	18.0 (295.0)	(4) 1/2"	4	(2) 1/2"	(1) 1/2"	25	
603	B Bracket, 5/8" Setback	18.0 (295.0)	(4) 1/2"	4	(2) 1/2"	(1) 1/2"	25	—



SHALLOW SWITCH BOXES - WITH NONMETALLIC SHEATHED CABLE CLAMPS



		CUBIC		KNOCI	KOUTS		OTD	DAD
CAT. #	DESCRIPTION	INCHES (CM ³)	SIDES Conduit	ENDS Cable	ENDS Conduit	BOTTOM Conduit		BAR Code
3-3/4" x	2" Switch Box, 1" Deep - Nongangable with Nonmeta	llic Sheathed	Cable Clamps					
404	Q Clamp, 1/4" Setback	6.5 (106.5)	—	2	(1) 1/2"	—	25	
404SP	Q Clamp, 1/4" Setback	6.5 (106.5)	—	2	(1) 1/2"	_	6	
405	Q Clamp, 1/4" Setback	6.5 (106.5)	—	4	—	_	25	
4" x 4" S	witch Box, 1" Deep - Nongangable with Nonmetallic S	heathed Cab	le Clamps					
418	(2) Q Clamp, 1/4" Setback	14.8 (242.5)	_	4	(2) 1/2"		25	



MULTIDEVICE LARGE CAPACITY SWITCH BOXES & PARTITIONS

APPLICATIONS

- Installers can save time and cut installation costs with multigang switch boxes
- Larger capacity boxes are ideal for todays designs where there is a need to install two devices at one location

PRODUCT FEATURES

• Reference the Box Selection section in the front of this catalog for complete description of bracket and clamp types and features

COMPLIANCE

• 🕕 LISTED



971

		CUBIC KNOCKOUTS			STD.	DAD		
CAT. #	DESCRIPTION	INCHES (CM ³)	SIDES Conduit	ENDS Cable	ENDS Conduit	BOTTOM CONDUIT		CODE
Multidev	ice Switch Boxes, 2-1/2" Deep – b	Velded with (Conduit KO's					
686	3-Gang, 1/2" Setback	47.8 (783.3)	(6) 1/2", (6) 3/4"	—	(2) 1/2", (2) 3/4"	(3) 1/2", (3) 3/4"	10	
687	4-Gang, 1/2" Setback	63.5 (1040.6)	(8) 1/2", (8) 3/4"	_	(2) 1/2", (2) 3/4"	(4) 1/2", (4) 3/4"	10	
Low-Volt	age Partition							
971	For 686 and 687 Boxes		—	—	—	—	25	_

SEE END OF SECTION (PG A82) FOR DETAILED DRAWINGS ≫

MULTIGANG BOXES







941 through 945

CAT. #	DESCRIPTION	CUBIC Inches	K	NOCKOUTS		STD.	BAR
GAI. #	DESCRIPTION	(CM ³)	TOP & BOTTOM	SIDES	BACK	PKG.	CODE
Gang Bo	oxes, 1-5/8" De	<mark>ep –</mark> Welded v	with Conduit KO's				
951	2-Gang	47.0 (770.1)	8 Conc. 1/2" & 3/4"	4 Conc. 1/2" & 3/4"	(3) 1/2" (2) 3/4"	5	—
952	3-Gang	60.0 (983.2)	10 Conc. 1/2" & 3/4"	4 Conc. 1/2" & 3/4"	(6) 1/2" (4) 3/4"	5	
953	4-Gang	72.8 (1192.9)	12 Conc. 1/2" & 3/4"	4 Conc. 1/2" & 3/4"	(6) 1/2" (4) 3/4"	5	
954	5-Gang	85.8 (1406.0)	14 Conc. 1/2" & 3/4"	4 Conc. 1/2" & 3/4"	(6) 1/2" (4) 3/4"	5	_
955	6-Gang	98.5 (1614.1)	16 Conc. 1/2" & 3/4"	4 Conc. 1/2" & 3/4"	(6) 1/2" (4) 3/4"	1	
Gang Bo	oxes, 2-1/2" De	<mark>ep –</mark> Welded v	with Conduit KO's				
941	2-Gang	70.0 (1147.0)	(4) 3/4" 4 Conc. 3/4" & 1"	4 Conc. 3/4" & 1"	(3) 1/2" (2) 3/4"	5	
942	3-Gang	90.0 (1474.8)	(8) 3/4" 2 Conc. 3/4" & 1"	4 Conc. 3/4" & 1"	(6) 1/2" (4) 3/4"	5	
943	4-Gang	110.0 (1802.5)	(4) 3/4" 4 Conc. 3/4" & 1"	4 Conc. 3/4" & 1"	(6) 1/2" (4) 3/4"	5	
944	5-Gang	130.0 (2130.3)	(6) 3/4" 4 Conc. 3/4" & 1"	4 Conc. 3/4" & 1"	(6) 1/2" (4) 3/4"	5	
945	6-Gang	150.0 (2458.0)	(6) 3/4" 6 Conc. 3/4" & 1"	4 Conc. 3/4" & 1"	(6) 1/2" (4) 3/4"	1	

APPLICATIONS

 RACO[®] Gang boxes are used where a number of wiring devices are to be centrally located

PRODUCT FEATURES

- Gang boxes save time in installation, no need to gang boxes together
- Have 1/2" and 3/4" concentric KO's for use with a wide variety of wiring methods
- Bottom KO pattern, 3-1/2" and 2-3/4" at either end of box
- Accept two styles of covers, flat and 3/4" raised device cover
- Use low voltage partitions #947 or #949


COMPLIANCE

• (U) LISTED




MULTIGANG BOXES

COVERS AND PARTITIONS







974



- RACO[®] Gang box covers permit the mounting of devices
- Low voltage partitions may be added to boxes to divide power from voice/data
- RACO[®] 834 and 836 covers are ideal for nurse call stations

PRODUCT FEATURES

- RACO[®] Device covers also fit next smaller box, i.e. three gang cover fits two or three gang box
- Partition divides boxes into compartments

COMPLIANCE

• (U) LISTED


HUBBELL

CAT. #	DESCRIPTION	FOR GANG BOXES	CU. IN. CAPACITY (CM ³)	STD. PKG.	BAR Code
Device (Covers for Gang Boxes- Raised 3/4	! "			
821	2-Gang, 7-1/16" Width	951 or 941	10.0 (163.8)	5	—
822	3-Gang, 8-7/8" Width	952 or 942	15.3 (250.7)	5	
823	4-Gang, 10-11/16" Width	953 or 943	20.3 (332.6)	5	
824	5-Gang, 12-1/2" Width	954 or 944	25.5 (417.8)	5	—
825	6-Gang, 14-5/16" Width	955 or 945	30.5 (499.8)	1	—
826	7-Gang, 16-1/8" Width	956	35.5 (581.7)	1	—
827	8-Gang, 17-5/16" Width	957	40.8 (668.5)	1	—
828	9-Gang, 19-3/4" Width	958	45.8 (750.5)	1	_
Device (Covers for Gang Boxes				
834	3-Gang, 8-7/8" Width, 2" Raised	952 or 942	40.8 (668.5)	15	—
836	3-Gang, 8-7/8" Width. 1-1/2" Raised	952 or 942	30.6 (501.4)	20	—
Low Vol	tage Partitions for Gang Boxes				
974	For 1-5/8" Deep		—	25	_
949	For 2-1/2" Deep	_	_	25	

A64

MULTIGANG BOXES

BLANK COVERS



CAT. #	DESCRIPTION	FOR GANG BOXES		BAR Code
Flat, Bla	ink Covers for Gang Boxes			
844	2-Gang, 7-1/16" Width	951 or 941	5	
845	3-Gang, 8-7/8" Width	952 or 942	5	
846	4-Gang, 10-11/16" Width	953 or 943	5	
847	5-Gang, 12-1/2" Width	954 or 944	1	
848	6-Gang, 14-5/16" Width	955 or 945	1	

RA

APPLICATIONS

• Covers are used to close a multigang box

MASONRY BOXES

CONCRETE RINGS, CEILING BOX AND COVER PLATES



APPLICATIONS

- RACO[®] Concrete rings are used with poured deck (floor) in high-rise construction
- These boxes are installed on wooden or steel concrete forms. After the forms are removed, the box is flush with the concrete
- *RACO[®] Ceiling Fan Concrete Ring 284 is listed for support of ceiling fans

PRODUCT FEATURES

- Flat sides provide excellent contact for locknuts
- External ears are used to nail the ring to the wood form
- Top cover is removable for before-pour work
- Ears on inside of box are for fixtures
- Waxed fixture ears prevent concrete from interfering with the threads
- A variety of cover plates are available
- Cover plate must be ordered separately with all RACO[®] concrete rings

COMPLIANCE

• 🕕 LISTED

HUBBELL

CAT. #	DESCRIPTION	CUBIC INCHES (CM ³)	KNOCKOUTS	RECOMMENDED Ceiling Fan (Dynamic) LBS.	MAX. LOADS Fixture (static) lbs.	STD. PKG.	BAR Code
Concrete	Rings	(om)		(DTRAINIO) LDS.	(STATIO/LDS.		
270RAC	2" Deep	24.5 (401.4)	Single Row KO's - 1/2" and 3/4"	No	50	25	—
271	2-1/2" Deep	30.8 (504.7)	Single Row KO's - 1/2" and 3/4"	No	50	25	
272	3" Deep	37.0 (606.3)	Single Row KO's - 1/2" and 3/4"	No	50	25	—
277	3" Deep	37.0 (606.3)	Single Row KO's - 3/4" and 1"	No	50	25	—
273	3-1/2" Deep	43.0 (704.6)	Double Row KO's - 1/2" and 3/4"	No	50	20	—
278	3-1/2" Deep	43.0 (704.6)	Single Row KO's - 3/4" and 1"	No	50	20	
274	4" Deep	49.3 (807.8)	Double Row KO's - 1/2" and 3/4"	No	50	20	—
279	4" Deep	49.3 (807.8)	Double Row KO's - 3/4" and 1"	No	50	20	—
275	5" Deep	61.5 (1007.8)	Double Row KO's - 1/2" and 3/4"	No	50	10	—
276	6" Deep	74.0 (1212.6)	Double Row KO's - 1/2" and 3/4"	No	50	10	—
284*	4" Deep	49.3 (807.8)	Double Row KO's - 1/2" and 3/4"	70	150	6	—
Hung Ce	iling Box						
280	3-1/2" Deep, includes an 890 cover	43.0 (704.6)	Double Row KO's (8) 1/2" and (8) 3/4"	No	—	20	—
918	30" Long Bars for Hung Ceiling Box	_	—	No	_	40	_

CAT. #	DESCRIPTION	STD. PKG.	BARCODE
Concr	ete Ring - Back Plates/Covers and Adapter Ring		
890	(3) 1/2" and (2) 3/4" KO's, 0.D. 4-1/2"	25	
892	Flat, Blank, O.D. 4-1/2"	25	_
893	0.D. 4-1/2", Joins Octagon Ext. Ring to Concrete Ring, Two Retained Screws	50	—

SEE END OF SECTION (PG A83) FOR DETAILED DRAWINGS ≫

A66

MASONRY BOXES

MASONRY BOXES AND PARTITIONS



690 through 694



695 through 699



960



965



0AT #	DECODIDITION	CUBIC		KNOCKOUTS	BOTTOM	STD.	BAR
CAT. #	DESCRIPTION	INCHES (CM ³)	SIDES Conduit	ENDS Conduit	CONDUIT	PKG.	CODE
Masonr	y Boxes, 2-1/2" Deep - Non	gangable with	conduit KO	's			
690	1-gang, 1-31/32" wide	16.0 (262.1)	4 Conc.	2 Conc.	2 Conc.	25	—
691	2-gang, 3-25/32" wide	31.8 (521.1)	4 Conc.	4 Conc.	4 Conc.	25	—
692	3-gang, 5-19/32" wide	47.8 (783.3)	4 Conc.	6 Conc.	3 Conc.	10	
693	4-gang, 7-13/32" wide	63.5 (1040.5)	4 Conc.	8 Conc.	4 Conc.	10	
694	5-gang, 9-7/32" wide	79.5 (1302.7)	4 Conc.	10 Conc.	5 Conc.	10	—
960	6-gang, 11-1/32" wide	95.3 (1561.6)	4 Conc.	12 Conc.	6 Conc.	1	_
Masonr	y Boxes, 3-1/2" Deep - Non	gangable with	conduit KO	's			
695	1-gang, 1-31/32" wide	22.5 (368.7)	4 Conc.	4 Conc.	2 Conc.	25	—
8695	1-gang, 1-31/32" wide	22.5 (368.7)	4 Conc.	4 Conc.	2 Conc.	25	
696	2-gang, 3-25/32" wide	45.0 (737.4)	4 Conc.	8 Conc.	4 Conc.	25	
697	3-gang, 5-19/32" wide	67.3 (1102.8)	4 Conc.	12 Conc.	3 Conc.	10	
698	4-gang, 7-13/32" wide	89.8 (1471.5)	4 Conc.	16 Conc.	4 Conc.	10	—
699	5-gang, 9-7/32" wide	112.3 (1840.2)	4 Conc.	20 Conc.	5 Conc.	10	—
965	6-gang, 11-1/32" wide	134.8 (2208.9)	4 Conc.	24 Conc.	6 Conc.	1	

CATALOG #	DESCRIPTION	STD. PKG	. BARCODE
Low Volta	age Partitions for Masonry Boxes		
971	For nongangable, 2-1/2" or 3-1/2" deep boxes	25	—
949	For gangable, 2-1/2" deep boxes	25	

APPLICATIONS

- RACO[®] Masonry boxes are designed to accommodate the mounting of switches or other devices in masonry walls
- Gangable masonry boxes offer the option of constructing a box to hold two or more devices
- 2-1/2" deep boxes are used in 4" block walls, 3-1/2" deep boxes are used in 6" or 8" block walls

NONGANGABLE PRODUCT FEATURES

- Rugged welded design does not fall apart during construction
- Available from one to six gang configurations in both 2-1/2" and 3-1/2" depths
- Rectangular shape fits square cuts in block
- Large volume design allows for additional work room inside the box
- Standard 1/2" and 3/4" concentric Knockouts
- Device ears inside the box prevent mortar from getting in the device holes
- Steel low voltage partition #971 fits all 2-1/2" or 3-1/2" depths
- Standard wall plates can be used

COMPLIANCE



SEE END OF SECTION (PG A83) FOR DETAILED DRAWINGS >>>



MASONRY BOXES

GANGABLE MASONRY BOXES AND PARTITIONS

APPLICATIONS

- RACO[®] Masonry boxes are designed to accommodate the mounting of switches or other devices in masonry walls
- Gangable masonry boxes offer the option of constructing a box to hold two or more devices
- 2-1/2" deep boxes are used in 4" block walls, 3-1/2" deep boxes are used in 6" or 8" block walls

GANGABLE PRODUCT FEATURES

- Rugged welded design does not fall apart during construction
- Gangable design allows installer to build unlimited number of gangs to hold multiple devices
- Rectangular shape fits square cuts in block
- Standard 1/2" and 3/4" TKO[®] Knockouts
- Device ears inside the box prevent mortar from getting in the device holes
- Steel low voltage partitions: #675 fits 2-1/2" box #676 fits 3-1/2" deep box
- Forward mounted grounding provision allows for easy installation of grounding pigtail
- Standard wall plates can be used

COMPLIANCE

• 🕕 LISTED



688



675



689



676

		CUBIC		KNOCKOUTS		стп	B AD
CAT. #	DESCRIPTION	INCHES	SIDES	ENDS	BOTTOM	PKG.	BAR Code
		(CM3)		CONDUIT	CUNDUII		
Masonry	y Boxes, 2-1/2" Deep – Gan	gable with coi	nduit KO's				
688	1-gang, 1-15/16" wide	15.5 (253.9)	4 TKO®	2 TKO®	2 TKO®	20	
Masonry	y Boxes, 3-1/2" Deep – Gan	gable with coi	nduit KO's				
689	1-gang, 1-15/16" wide	22.5 (368.7)	4 TKO®	4 TKO®	2 TKO®	20	

CATALOG #	DESCRIPTION	STD. PKG.	BARCODE
Low Voltag	ge Partitions for Masonry Boxes		
675	For gangable, 2-1/2" deep boxes	20	
676	For gangable, 3-1/2" deep boxes	20	



MASONRY BOXES









697B





696B



698B

BLOCK-LOC[™] APPLICATIONS

• For power and data outlets in masonry block walls

BLOCK-LOC[™] FEATURES

- Integral brackets securely hold power and data outlets to concrete block from front and back in masonry block walls
- Quick and accurate positioning
- Break off front tabs

COMPLIANCE

• (UL) LISTED



BAR Code



BOX SUPPORT PRODUCTS

BRACES AND BRACKETS - BETWEEN STUDS

APPLICATIONS

9004R - 9006R, 9013R - 9015R

 RACO[®] Braces and extenders are used for metal or wood stud box positioning

PRODUCT FEATURES

- Available for 1-1/2" or 2-1/8" deep boxes
- Locator dimples on face of bar allows for exact positioning of single or multiple boxes
- Dimple feature provides quick start of screws, and reinforcement to prevent box mounting screws from stripping out when box is mounted
- Design of adjustable brace allows ground screw to clear when box is mounted
- Boxes attach easily with self-tapping screws

COMPLIANCE

• 🕪 🖬 LISTED

APPLICATIONS - 9001, 9002

 Positions electrical boxes, plaster rings and low voltage devices between studs

PRODUCT FEATURES

- Fold-back stabilizer leg prevents bracket from being pushed back in wall cavity during drywall installation
- Designed for 2-1/2" or 3-1/2" studs.
- Mounts 4" or 4-11/16" sq. boxes
- Box can be mounted on ring without raised cover to save time by providing maximum work area inside box
- When mounted, raised cover is brought to within 1/16" of drywall everytime and will not bulge or break out drywall

COMPLIANCE

• 🕬 🛯 LISTED







CATALOG # STD. PKG. DESCRIPTION BARCODE Non-adjustable Box Mounting Brace – For 4" and 4-11/16" square box 9004R For 16" stud spacing, 1-1/2" or 2-1/8" deep box 50 50 9006R For 24" stud spacing, 1-1/2" or 2-1/8" deep box Adjustable Box Mounting Brace – For 4" and 4-11/16" square box 9013R Adjusts from 10-3/8" to 18", 1-1/2" or 2-1/8" deep box 50 9015R Adjusts from 15" to 26", 1-1/2" or 2-1/8" deep box 50 Fixed Position Box Mounting Brackets – For 4" and 4-11/16" square box 9001 (3) Box, for 16" O. C. studs 50 9002 (4) Box, for 24" O. C. Studs 50



BOX SUPPORT PRODUCTS

OPEN CENTER BRACKETS



APPLICATION

• Easily position and adjust electrical boxes and plaster rings between studs

FEATURES

- Accepts both 4" and 4-11/16" square boxes and plaster rings
- Opening gives installer flexibility of box position between studs
- Features built-in first means of support for securing and supporting flex and armored cable
- Built-in ruler to aid in alignment of electrical box



CATALOG #	DESCRIPTION	STD. PKG.	BARCODE
Box Supp	ort Brackets		
9016R	Bracket for 16" stud spacing	25	
9024R	Bracket for 24" stud spacing	25	_



APPLICATION

 Perfect for commercial construction. Can be adjusted for use on stud spacing anywhere from 16-24". Accommodates 4" or 4-11/16" square boxes and plaster rings. Provides maximum flexibility for installers while reducing required SKU's on the jobsite

FEATURES

- Accepts 4" and 4-11/16" square boxes
- Large opening allows multiple boxes to mount anywhere in the space
- Rigid design eliminates need for far-side support
- Adjusts from 16" to 24"
- Can be cut for use in smaller spacing
- Centering marks for quick installation
- Use on wood or metal studs
- Galvanized steel construction

COMPLIANCE





CATALOG #	DESCRIPTION	STD. PKG.	BARCODE		
Adjustable Box Support Bracket					
9020R	Adjustable Open Center Bracket for 16" to 24" stud spacing	25	—		

9020R



BOX SUPPORT PRODUCTS

BRACKETS AND BOX SUPPORTS - ON STUDS

APPLICATIONS - 9018

 Supports electrical box when mounted to a stud

PRODUCT FEATURES

- Dual-point mounting, right or left of stud Perfect for prefab applications
- Mounts 4" or 4-11/16" sq. box to 2-1/2", 3-1/2" or 6" studs

COMPLIANCE

• 🖲 LISTED

APPLICATIONS - SBRNRRAC

• Bracket supports electrical box when mounted to a stud

PRODUCT FEATURES

- Patented, built-in cable support accepts up to 3 MC cables (12-2MC to 10-4 MC)
- · Mounts 4" sq. box left or right of stud
- Patented flip-out support accommodates wood and metal stud depths: 2-1/2", 3-1/2", 3-5/8", 5-1/2" and 6"

COMPLIANCE

• 🕪 us LISTED

APPLICATIONS - 980 BOX-LOC[®] & 978

(sold separately)

 Allows any 4" or 4-11/16" square metal box to be affixed to a metal stud quickly and easily. 978 Far Side Support prevents box from being pushed back in wall cavity

PRODUCT FEATURES

- 980 Patented spring-steel design installs in seconds without tools
- 978 simply snaps into hole in back of box and is easily cut to fit wall cavity


APPLICATIONS - SP2RAC

- Spanner bar SP2RAC works for 24" spans, works with both SBRNRRAC and S1CRAC bracket systems to provide support between two metal or wood studs
- Bars can be used in many mechanical support applications

PRODUCT FEATURES

HUBBELL

- 1" high profile, 1/8" mounting holes, 1" O.C.
- Heavy 20 guage .038" guage pre-galvanized steel construction for secure and rigid support of boxes in wall cavity



SP2RAC

CATALOG #	DESCRIPTION	STD. PKG.	BARCODE		
Two-point Box Mounting Brackets					
9018	Left or right side stud mount	100	—		
Single Box Mounting Bracket with Cable Support – For MC/BX wiring systems					
SBRNRRAC	Positions a 4" Sq. junction box between two studs	30	—		
BOX-LOC Metal Stud Clip					
980	Spring steel bracket	50			
Plastic Far Side Support					
978	1-7/8" rigid, plastic support	50	—		
Between Stud Spanner Bar					
SP2RAC	Spans 24" between two metal or wood studs	30	_		

Steel Boxes, Covers and Accessories

BOX SUPPORT PRODUCTS

BOX AND CABLE SUPPORTS - BETWEEN STUDS AND FLOOR







CATALOG #	DESCRIPTION		STD. PKG.	BARCODE
Floor Mounte	d Box Support			
9009	12" tall bracket		25	—
9010	18" tall bracket		25	—
Floor Mount H	Floor Mount Kick Stand – Adjustable			
KS1RAC	Spans 16" between two metal or wood studs		20	—
MC/BX Cable	Holder			
CS1RAC	16" -10 Cabke positions		50	—
CS2RAC	24" - 24" Cabke positions		50	—

• Easy to use, integrated locking tabs hold cable securely in place - snap cable in, no additional hardware required to hold cables in place

CS2RAC

- Cable holders accept cable ranges 12-2MC to 10-4MC
- Heavy 20 guage .038" gauge pre-galvanized steel construction for secure and rigid support of boxes in wall cavity

COMPLIANCE

• 🕕 LISTED

APPLICATIONS - 9009, 9010

• Supports electrical boxes from floor or concrete forms

PRODUCT FEATURES

- Fold back stabilizer prevents bracket from being pushed back in wall cavity during drywall installation
- Designed for mounting square boxes 12" or 18" above floor. Mounts to metal or wood plate.
- Mounts 4" or 4-11/16" square boxes
- Box can be mounted on support without drywall ring to save time by providing maximum working area in box
- When mounted, raised cover is brought to within 1/16" of drywall every time. Will not bulge or break out drywall

COMPLIANCE

• 🕒 LISTED

APPLICATIONS - KS1RAC

- KS1RAC is designed to be used in conjuction with SBRNRAC
- Adjusts the box assembly at various heights from floor 7" to 18" at 1 increments

PRODUCT FEATURES

- SBRNRRAC single box support brackets lock into KS1RAC using built in locator tabs
- Wrap under lip design and securing lock tab allows for KS1RAC to be positioned under stud for hands free installation of bracket/box assembly
- KS1RAC wall assembly can be easily located behind closed wall with built in locator tab that can be seen once drywall is in place
- Heavy 20 guage .038" gauge pre-galvanized steel construction for secure and rigid support of boxes in wall cavity

COMPLIANCE

• 🖲 LISTED

APPLICATIONS - CS1RAC & CS2RAC

- CS1RAC and CS2RAC are used to organize runs of MC or BX cables with spacing for NEC requirements that eliminate the need for derating
- Flexibility allows for multiple mounting applications

PRODUCT FEATURES

 Cable holders can be mounted in multiple configurations - wall/surface, hung by 1/4" all threaded rod, top of wall mounted or deck mounted



BOX SUPPORT PLATES




BOX SUPPORTS - CEILING



9112R



9112RL



9118R

•	RACO [®] box support and conduit positioning
	plates offer flexible options for quickly hanging
	electrical boxes in commercial or industrial
	overhead applications. Also provides a
	means of positioning for conduit exiting
	the box. Create a clean, organized and strong
	installation that saves time and materials
	compared to traditional suspended procedures.

Two 12" models accommodate up to 6" x 6" boxes. Larger 18" model can hold multiple 4" square boxes, or larger boxes up to 12" x 12", including our Grand Slam junction box.

PRODUCT FEATURES

APPLICATIONS

- Mount horizontally or vertically from a single 3/8" threaded rod
- Bendable tabs secure plate in vertical installation
- Multiple markings for easier box alignment
- Pre-punched holes for rear raceway access
- Holes and slots provide limitless options for clamp or strap installation
- Lanced feature on 9112RL for easier one-hole strap installation
- Constructed of 16 gauge galvanized steel
- cULus Listed

COMPLIANCE

• 🕒 LISTED

CATALOG #	DESCRIPTION	STD. PKG.	BARCODE
12" x 12"	Square Box & Conduit Hangers		
9112R	Flat plate, 16 gauge galvanized steel	10	—
9112RL	Lanced plate, 16 gauge galvanized steel	10	_
16" x 16"	Square Box & Conduit Hangers		
9118R	Flat nlate 16 gauge galvanized steel	5	



ACCESSORIES FOR STEEL BOXES

BOX SUPPORTS - CEILING



CATALOG #	DESCRIPTION	RECOMMENDED Ceiling Fan (Dynamic) LBS.	FIXTURE	STD. PKG.	BAR Code
Adjustable	Bar Hangers				
920	Clip, adjusts 14-1/4" to 22-1/2"	No	10**	25	
922	Clip, adjusts 14-1/4" to 22-1/2"	No	10**	50	_
**111 underd of	16" apap op contar for EO lba				

**UL rated at 16" span on center for 50 lbs.

CATALOG #	DESCRIPTION	STD. PKG.	BARCODE		
Box Support Products					
991	KWIK-HANG [™] box support hanger	50	_		

APPLICATION - 920, 922

 RACO[®] Adjustable bar hanger allows box to be placed between ceiling joists or wall studs quickly and easily

PRODUCT FEATURES

- Both RACO[®] 920 and 922 bar fixture hangers allow box to be located anywhere along length of bar
- 920, 922 Clip installs in 1/2" knockout located in bottom (back) of box
- RACO[®] box must be ordered separately

BOX INSTALLATION

- Bar hangers attach to octagon or square boxes through center 1/2" knockouts
- Remove knockout from box, also the screw and fixture clip from bar hanger
- When box is located accurately between joists, tighten the screw securely

KWIK-HANG[™] APPLICATIONS

- Designed to support 4" square, 4-11/16" square, round, or octagon boxes in hanging applications
- Uses existing holes in bottom of box for quick installation

KWIK-HANG[™] FEATURES

- Use with cable, wire, chain, strut (not included) to secure from building structure
- Quick installation
- Locks securely into position
- Durable steel construction
- Installation instructions included

COMPLIANCES

- cULus Listed for static fixtures load of 50 lbs or less
- Satisfies NEC 300.11 for box support
- c🖤us LISTED
 - for static fixtures load of 50 lbs or less





ACCESSORIES FOR STEEL BOXES

"OLD WORK SADDLE" APPLICATION - 970RAC

• The "Old Work Saddle" 907RAC is designed to be used with 2-1/2" deep switch boxes that have plaster ears

"OLD WORK SADDLE" PRODUCT FEATURE

• 970RAC installs into the 1/2" bottom conduit knockout

GRIP-LOK[®] APPLICATION 977, 89777, 89777, 89777, 89777, 89777, 89777, 89777, 89777, 89777, 89777, 89777, 89777, 89777, 897777, 897777, 897777, 8977777, 8977777, 8977777777, 89777778, 8977777778, 8977777778, 8977777778, 89

• The *GRIP-LOK* support is designed to be used with any deep switch box that has plaster ears

GRIP-LOK® PRODUCT FEATURE

• Simply slip *GRIP-LOK* between box and wall, then bend tabs into the box

APPLICATION - 9008, 9017

 Mounts standard low voltage wall plates, old work (existing walls)

PRODUCT FEATURES

- For use on low voltage Class 2 circuits only where electrical boxes are not required
- Can be used to mount telephone jacks, computer outlets, security/sound systems, television antennas, etc.
- Fast, precise mounting of low voltage wall plates to walls or studs

COMPLIANCE

• 🖓 🗤 LISTED

ADD-A-DEPTH APPLICATIONS - 976

- Add-A-Depth ring or "goof ring" is designed to act as a barrier between combustible wall surfaces and the wiring system
- For single and two-gang device boxes
- There is no UL standard for this product
- Subject to acceptance by an electric inspector

NEC CODE 314.20

• See page A(3) 2017 Standards

COMPLIANCE

• 🕬 🛯 LISTED

APPLICATION - 969

• Old work box support clips convert standard switch box to old work type

PRODUCT FEATURE

HUBBELL

 Old work switch box clips for use with 1/2" thick standard drywall



CATALOG #	DESCRIPTION	STD. PKG.	BARCODE
	Support "Old Work Saddle"		
970RAC	Mounts switch boxes w/ plaster ears in hollow walls or ceilings	10	
GRIP-LOK ®	"Old Work" Switch Box Support		
977	Supplied as a pair to mount switch box with plaster ears in a hollow wall, 1-7/8" long legs	100 pairs	—
8977	Supplied as a pair to mount switch box with plaster ears in a hollow wall, 1-7/8" long legs	25 pairs	
8977-5*	Supplied as a pair to mount switch box with plaster ears in a hollow wall, 1-7/8" long legs	100 pairs	
Old Work S	witch Box Clips		
969	Old Work clips for switch boxes, 1/2" sheetrock	50 pairs	
Low Voltag	e Mounting Bracket		
9008	New or Old Work 1-gang	100	—
9017	New or Old Work 1-gang	20 Bags**	
Add-A-Dept	h Ring		
976	Adjustment range 1/4" - 1", two 1-1/8" screws included	25 Bags	
Device Lev	eling Plate		
999	FLUSH-FIT device leveler	50	—
Box Suppor			
987	Heavy duty Universal Box Support (UBS)	25	

*4 Bundles of 25 – sold in carton quantities only

**2 Brackets per polybag

CAT. #	DESCRIPTION	FOR RACO® SWITCH BOXES	STD. PKG.	BAR Code
Switch	Switch Box Support "Old Work Saddle"			
961	Plaster ears - open style with screws	410, 420, 440, 445, 500, 503, 506, 508, 526, 545, 560, 565, 567, 570RAC, 590, 600, 601	100	
962	Plaster ears - clipped style with screws	150, 400, 591	100	
963	Plaster ears - 1 screw style with screws	471, 487, 517, 518, 519, 523	100	

Steel Boxes, Covers and Accessories

PROTECTOR PLATES





2712, 2712R, 2712-9R, 2713R PUZZLE-PLATES®



CONTRACTOR



DESCRIPTION





701FG

701AJT



CABLE PROTECTOR PLATES

702AJT

701RD



MATERIAL STD. BAR



702RD



702R



701F



702FD

PUZZLE-PLATE[®] CABLE PROTECTORS APPLICATION - 2712 – 2713R

701FD

 Protects nonmetallic sheathed cable or raceway type wires running through wood studs from accidental nail, screw, or drill penetration. Also applies to plumbing to protect nonmetallic piping

PUZZLE-PLATE[®] PRODUCT FEATURES

- Innovative, interlocking design does not allow nail or screw penetration through gaps or holes
- Pre-galvanized steel construction for added corrosion protection
- No additional hardware required, just position and hammer down spurs
- Unique interlocking feature allows installer to easily increase area that requires protection

COMPLIANCE

• E LISTED (not 2712, 2712-9, 2713)

NAILING SPUR APPLICATIONS - 2709, 2710

- Protects nonmetallic sheathed cable or raceway type wires running through wood members from accidental nail, screw or drill penetration
- No nails required **PRODUCT FEATURE**
- Old work

COMPLIANCE

• 🕡 🗤 LISTED

041. #	PACK	becomin non	LENGTH	THICKNESS	PKG.	CODE
Cable Pro	tector Plates	- For wood studs				
2712	—	PUZZLE-PLATE / gangable	2-3/4"	.0510"	100	
2712-9R	Yes	PUZZLE-PLATE / gangable	2-3/4"	.0625"	50	_
2712R	—	PUZZLE-PLATE / gangable	2-3/4"	.0625"	100	
2713R	—	PUZZLE-PLATE / gangable	5"	.0625"	50	
2709	_	Standard type / nongangable	2-9/16"	.0625"	100	
2709-9	Yes	Standard type / nongangable	2-9/16"	.0625"	100	—
2710	_	Standard type / nongangable	2-9/16"	.0625"	200	

CAT. #	DESCRIPTION	DEVICE PROTECT	STD. PKG.
Raised	or Flat Device & Wire Protection Plates		
701AJT	3/4" raised, for 1 device adjustable mudring	GFI, Duplex, Switch	24
702AJT	3/4" raised, for 2 device adjustable mudring	GFI, Duplex, Switch	24
701R	3/4" raised, for 1 device mudring	GFI, Duplex, Switch	24
702R	3/4" raised, for 2 device mudring	GFI, Duplex, Switch	24
701F	Flat, for 1 device mudring	Opening and Wires	100
702F	Flat, for 2 device mudring	Opening and Wires	50
700F	Flat, round 2-3/4"O.C. opening mudring	Opening and Wires	50
701RD	Gangable for RACO 686, 687, & RACO nongangable masonry boxes	For Caddy® MP1S	24
702RD	3/4" raised, low voltage	For Caddy® MP2S	24
701FD	3/4" raised, low voltage	For Caddy® MP1S	50
702FD	3/4" raised, low voltage	For Caddy® MP2S	50
701FG	Flat, gangable for 686, 687, RACO gang masonry boxes	Opening and Wires	100

APPLICATION - 701AJT - 701FG

 RAC0[®] protector plates eliminate drywall compound, debris, paint and drywall router bit from entering box or damaging device or conductors

PRODUCT FEATURES

- Raisd covers protect Decora, duplex and switch devices
- Flat covers close off mudring opening to protect wiring from drywaller's router bit tools
- Feature patented wire retrieval loop to hold data wire in place





ACCESSORIES FOR STEEL BOXES





GROUNDING APPLICATIONS

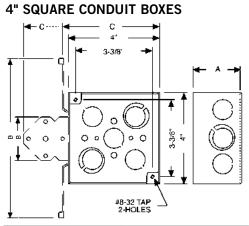
- RACO[®] Grounding accessories provide a safe electrical path to ground to help prevent shock
- RACO[®] Grounding screws thread into the box and provide a means of fastening the ground conductor
- Ground wires fasten to the box and are then connected to wiring system or wiring device
- RAC0° 6" and 8" ground pigtails feature 4-way (slotted, phillips, hex-head) combo 10-32 captive screw
- Ground clips provide a quick method of fastening a ground conductor to the edge of a steel outlet box
- Ground clips are designed for use with solid No. 14, 12, and 10 guage copper conductor or No. 12 and 10 guage aluminum conductor
- Only one solid ground wire to be installed per ground clip

CA Wire 6"	T. # length 8"	DESCRIPTION	STD. PKG.	BAR Code	
Ground	Grounding Pigtails				
982	994	#14 Solid insulated copper wire, captive 4-way combo head green dye fin- ish ground screw one end (25 pc. bundles)	1000		
983	996	#12 Solid insulated copper wire, captive 4-way combo head green dye fin- ish ground screw one end (25 pc. bundles)	1000	_	
	83-1 96-1	#12 Solid insulated copper wire, captive 4-way combo head green dye fin- ish ground screw one end, poly bag (10 pc. per bag)	40 Bags*		
9	84	#14 Solid bare copper wire, captive 4-way combo head green dye finish ground screw one end (25 bundles)	1000		
9	92	#14 Stranded insulated copper wire, captive 4-way combo head green dye finish ground screw one end, spade terminal one end (100 pc. bundles)	500	—	
9	93	#12 Stranded insulated copper wire, captive 4-way combo head green dye finish ground screw one end, spade terminal one end (100 pc. bundles)	500		

	CAT. # DESCRIPTION		STD. PKG.	BAR Code		
(Grounding Screws and Clips					
	988	4-way combo head green dye finish 3/8" ground screw for 10-32 tapped hole, clam shell packaged (100 pc. per clam shell)	1000			
	8998-1	4-way combo head green dye finish 3/8" ground screw for 10-32 tapped hole, poly bag (10 pc. per bag)	50 Bags*			
	973	Slotted head green dye finish 3/8"ground screw for 10-32 tapped hole, clam shell package (100 pc. per clam shell)	1000			
	8973-1	Slotted head green dye finish 3/8" ground screw for 10-32 tapped hole, poly bag (10 pc. per bag)	50 Bags*			
	975	Green dye finish ground clip for #14-#10 AWG copper, clam shell package (100 pc. per clam shell)				
	8975-1	Green dye finish ground clip for #14-#10 AWG copper, poly bag (10 pc. per bag)	50 Bags*			

*Order standard package bag quantifies only, not per piece





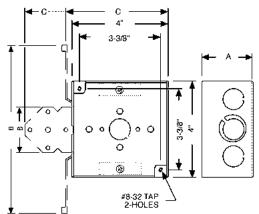
0.1 T //		DIMENSIONS	
CAT. #	A (INSIDE)	В	C
181	1-1/2"	-	-
185	1-1/4"	-	-
187	1-1/2"	-	-
199	1-1/2"	6-7/8"	4-3/8"
202	1-1/2"	-	-
204	1-1/2"	-	-
207	2-1/8"	-	-
226	1-1/2"	-	-
227	1-1/2"	4-5/8"	5-1/2"
236	2-1/8"	7-5/8"	4-3/8"
237	2-1/8"	7-5/8"	4-3/8"
238	2-1/8"	4-5/8"	5-1/2"
239	2-1/8"	-	-
251	2-1/8"	1-31/32"	6"
8197	1-1/2"	7-3/8"	4-3/8"
189, 8189	1-1/2"	-	-
189F	1-1/2"		
189H	1-1/2"	3-1/8"	4-15/16"
189HS	1-1/2"	3-1/8"	4-15/16"
189HWP	1-1/2"	3-1/8"	4-15/16"
189M	1-1/2"	3-1/8"	4-15/16"
189RAC	1-1/2"	-	-
189SM	1-1/2"	-	-
<u>190, 8190</u>	1-1/2"	-	-
<u>191, 8191</u>	1-1/2"	-	-
<u>192, 8192</u>	1-1/2"	-	-
192SM	1-1/2"	-	-
<u>193, 8193</u>	1-1/2"	1-31/32"	6"
196, 8196	1-1/2"	6-7/8"	4-3/8"
201, 8201	1-1/2"	-	-
203, 8203	1-1/2"	-	-
208, 8208	1-1/2"	6-13/16"	5-15/16"
231, 8231	2-1/8"	-	-
232, 8232	2-1/8"	-	-
232F	2-1/8"	-	-
232H	<u>2-1/8"</u> 2-1/8"	<u>3-1/8"</u> 3-1/8"	4-15/16"
232HS 232HWP	2-1/8	3-1/8"	4-15/16"
232HWP 232M	2-1/8"	<u>3-1/8</u> 7"	4-15/16" 4-15/16"
232M 232-0W	2-1/8"	/	4-15/10
232-0W 232RAC	2-1/8"	-	-
2328AU 232SM	2-1/8"	-	-
233. 8233	2-1/8"	-	-
235, 8235	2-1/8"	- 7"	4-5/16"
911-3	2-1/8"	,	4-5/10
911-4	2-1/8"	7-5/8"	4-3/8"
911-6	1-1/2"	1-3/0	4-5/0
911-9	1-1/2"	-	-
J11-3	1-1/2	-	-

SQUARE BOXES

3-3/4" SQUARE CONDUIT BOXES

CAT. #	DIMENSIONS				
GAI. #	A (INSIDE)	В	C		
255	3-1/2"	7-5/8"	3-3/4"		
911-1	3-1/2"	7-5/8"	3-3/4"		
256	3-1/2"	-	-		
911-2	3-1/2"	-	-		

4" SQUARE CABLE BOXES



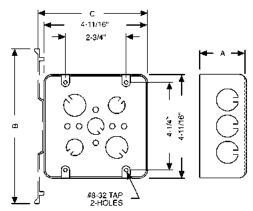
OAT #		DIMENSIONS	
CAT. #	A (INSIDE)	В	C
223	1-1/2"	6-7/8"	4-3/8"
224	1-1/2"	1-31/32"	6"
225	1-1/2"	1-31/32"	6"
228	1-1/2"	4-5/8"	5-1/2"
229	1-1/2"	4-5/8"	5-1/2"
242	2-1/8"	-	-
243	2-1/8"	4-5/8"	5-1/2"
248	1-1/2"	-	-
249	2-1/8"	1-31/32"	6"
211, 8211	1-1/2"	-	-
213, 8213	1-1/2"	-	-
213HWP	1-1/2"	3-1/8"	4-15/16"
218, 8218	1-1/2"	6-7/8"	4-3/8"
240, 8240	2-1/8"	7"	4-5/16"
241, 8241	2-1/8"	7"	4-5/16"
248HWP	2-1/8"	3-1/8"	4-15/16"



www.hubbell.com/raco/en

SQUARE BOXES

4-11/16" SQUARE CONDUIT BOXES



0AT #	DIMENSIONS				
CAT. #	A (INSIDE)	В	C		
245	1-1/2"	-	-		
246	1-1/2"	-	-		
247	1-1/2"	-	-		
250	1-1/2"	-	-		
254	2-1/8"	7-5/8"	5-1/16"		
258	2-1/8"	-	-		
259	2-1/8"	-	-		
260	3-1/4"	-	-		
262	2-1/8"	-	-		
266	2-1/8"	4-5/8"	6-3/16"		
257, 8257	2-1/8"	-	-		
257F	2-1/8"	-	-		
257H	2-1/8"	-	-		
257HS	2-1/8"	-	-		
257M	2-1/8"	-	-		
257SM	2-1/8"	-	-		
258SM	2-1/8"	-	-		
265, 8265	2-1/8"	-	-		
911-12	2-1/8"	-	-		
911-15	3-1/4"	-	-		

CEILING FAN SUPPORT PRODUCTS

CEILING FAN SUPPORT BOXES

291-1, 294, 294-1 (New Work)

В

Е

R

Ċ

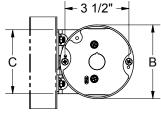
D_

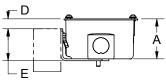
3 1/2"

295 and 295-1

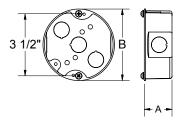
 \sim

k) 294, 294-1 (Old Work)





296 – 299



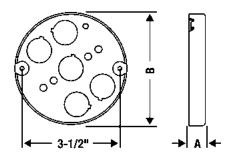
CAT. #	DIMENSIONS					
GAI. #	A (INSIDE)	В	C	D	E	
291-1	1-1/2"	4"	3-1/2"	1/2"	1-3/4"	
294, 294-1	2-1/8"	4"	3-1/2"	1/2"	1-3/4"	
295, 295-1	1/2"	4"	-	-	-	
296, 296-1	1-1/2"	4"	_	_	-	
299	2-1/8"	4"	-	-	-	

А

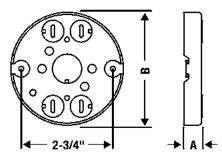
CEILING PANS

DIMENSIONS CAT. # A (INSIDE) В 287 11/16" 3-3/8" 1/2" 292 3-3/8" 1/2" 8292 3-3/8" 1/2' 293 4" 8293 4"

CEILING PANS – 4" 293 and 8293

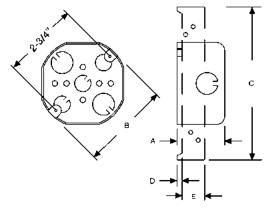


CEILING PANS - 3-1/2" 287, 292 AND 8292



OCTAGON BOXES

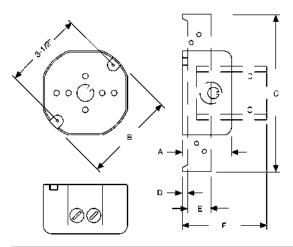
3-1/2" OCTAGON BOXES



4" OCTAGON CONDUIT BOXES

CAT #					
CAT. #	A (INSIDE)	В	C	D	E
110	1-1/2"	3-1/2"	-	-	-
111	1-1/2"	3-1/2"	-	-	-
112	1-1/2"	3-1/2"	-	-	-
119	1-1/2"	3-1/2"	7"	-	1-1/16"

4" OCTAGON CABLE BOXES



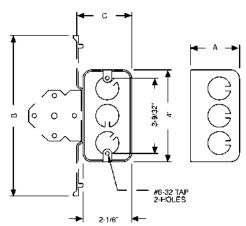
олт <i>4</i>	DIMENSIONS							
CAT. #	A (INSIDE)	В	C	D	E	F		
145	1-1/2"	4"	-	-	-	-		
146	1-1/2"	4"	-	-	-	-		
150	1-1/2"	4"	-	-	-	-		
153	1-1/2"	4"	-	-	-	-		
155	1-1/2"	4"	7"	1/2"	1-1/16"	-		
157	1-1/2"	4"	2-3/8"	-	-	3-1/8"		
160	1-1/2"	4"	2-3/8"	-	-	3-1/8"		
164	1-1/2"	4"	7"	1/2"	1-1/16"	-		
175	2-1/8"	4"	-	-	-	-		
176	2-1/8"	4"	2-3/8"	5/8"	-	3-3/4"		
177	2-1/8"	4"	7"	1/2"	1-1/16"	-		

0AT #	DIMENSIONS					
CAT. #	A (INSIDE)	В	C	D	E	F
125, 8125	1-1/2"	4"	-	-	-	-
126	1-1/2"	4"	-	-	-	-
127	1-1/2"	4"	-	-	-	-
127TS	1-1/2"	4"	7"	1/2"	1-1/16"	-
128	1-1/2"	4"	-	-	-	-
130	1-1/2"	4"	-	-	-	-
131RAC	1-1/2"	4"	-	-	-	-
158	1-1/2"	4"	2-3/8"	-	-	3-1/8"
165	2-1/8"	4"	-	-	-	-
166	2-1/8"	4"	-	-	-	-
161	1-1/2"	4"	7"	1/2"	1-1/16"	
167	2-1/8"	4"	-	-	-	-
167TS	2-1/8"	4"	7"	1/2"	1-1/16"	-

www.hubbell.com/raco/en

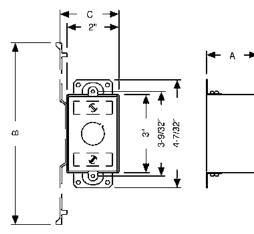
HANDY BOXES AND SWITCH BOXES





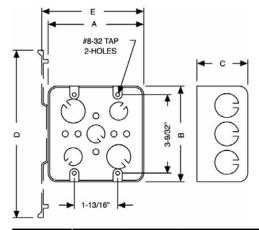
0.AT //		DIMENSIONS	
CAT. #	A (INSIDE)	В	C
661	1-7/8"	6-7/16"	2-7/32"
662	1-7/8"	7"	2-3/8"
655	1-1/2"	1-31/32"	4-1/8"
670RAC	2-1/8"	-	-
8670	2-1/8"	-	-
674	2-1/8"	-	-
678	2-1/8"	7"	2-3/8"
650, 8650	1-1/2"	-	-
650CSA	1-1/2"	-	-
653	1-1/2"	-	-
660, 8660	1-7/8"	-	-
611	1-7/8"	-	-
660SM	1-7/8"	-	-
663, 8663	1-7/8"	-	-
663SM	1-7/8"	-	-
665	1-7/8"	-	_
671	2-1/8"	6-7/16"	2-7/32"

1-GANG AND GANGABLE CONDUIT SWITCH BOXES



0AT #	DIMENSIONS				
CAT. #	A (INSIDE)	В	C		
400	1-1/2"	-	-		
420	2"	-	-		
501	2-1/2"	-	-		
502	2-1/2"	1-31/32"	4"		
503	2-1/2"	_	-		
505	2-1/2"	7"	2-13/64"		
506	2-1/2"	-	-		
508	2-1/2"	-	-		
509	2-1/2"	-	-		
560	2-3/4"	-	-		
561	2-3/4"	-	-		
562	2-3/4"	7"	2-13/64"		
565	2-3/4"	-	_		
591	3-1/2"	-	_		
592	3-1/2"	-	-		
500, 8500	2-1/2"	-	-		
504, 8504	2-1/2"	7"	2-13/64"		
590, 8590	3-1/2"	-	-		

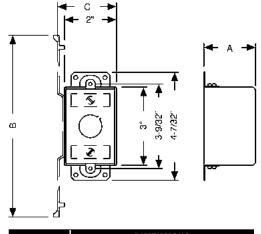
2-GANG HANDY BOXES / SWITCH BOXES



CAT #	DIMENSIONS					
CAT. #	A (INSIDE)	В	C	D	E	
680	2-1/8"	4"	4"	-	-	
681	2-1/8"	4"	4"	7"	4-9/32"	
683	2-1/8"	4"	4"	-	-	
685	2-1/8"	4"	4"	7"	4-9/32"	

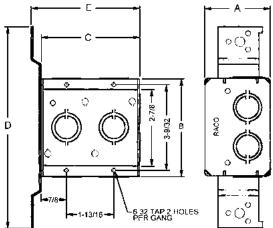
SWITCH BOXES

1-GANG AND GANGABLE CABLE SWITCH BOXES

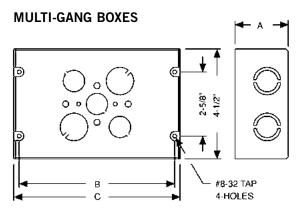


0AT #		DIMENSIONS	
CAT. #	A (INSIDE)	В	C
410	1-1/2"	-	-
440	2"	-	-
445	2"	-	-
471	2-1/4"	-	-
473	2-1/4"	-	-
487	2-1/4"	-	-
512	2-1/2"	-	-
517	2-1/2"	-	-
518	2-1/2"	-	-
519	2-1/2"	-	-
522	2-1/2"	1-31/32"	5-3/64"
523	2-1/2"	-	-
526	2-1/2"	1-3/8"	3-13/32"
528 529	2-1/2"	-	-
529	2-1/2"	1-31/32"	5-3/64"
531	2-1/2"	7"	2-13/64"
540	2-1/2"	1-31/32"	4"
545	2-1/2"	-	-
564	2-3/4"	7"	2-13/64"
567	2-3/4"	-	-
574	2-3/4"	7"	2-13/64"
600	3-1/2"	-	-
603	3-1/2"	1-31/32"	4"
604	3-1/2"	7"	2-13/64"
605	3-1/2"	7"	2-13/64"
524, 8524	2-1/2"	7"	2-13/64"
570RAC	2-3/4"	-	_
601, 8601	3-1/2"	-	-
601G	3-1/2"	-	-

MULTI-DEVICE SWITCH BOXES



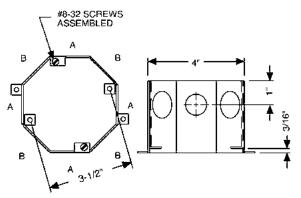
CAT #	DIMENSIONS					
CAT. #	A (INSIDE)	В	C	D	E	
686	2-1/2"	3-3/4"	5-9/16"	7-5/8"	5-31/32"	
687	2-1/2"	3-3/4"	7-3/8"	7-5/8"	7-25/32"	



CAT. #	DIMENSIONS		
	A (INSIDE)	В	C
941	2-1/2"	6-3/8"	6-13/16"
942	2-1/2"	8-3/16"	8-5/8"
943	2-1/2"	10"	10-7/16"
944	2-1/2"	11-13/16"	12-1/4"
945	2-1/2"	13-5/8"	14-1/16"
951	1-5/8"	6-3/8"	6-13/16"
952	1-5/8"	8-3/16"	8-5/8"
953	1-5/8"	10"	10-7/16"
954	1-5/8"	11-13/16"	12-1/4"
955	1-5/8"	13-5/8"	14-1/16"
956	1-5/8"	15-7/16"	15-7/8"
957	1-5/8"	17-1/4"	17-11/16"
958	1-5/8"	19-1/16"	19-1/2"

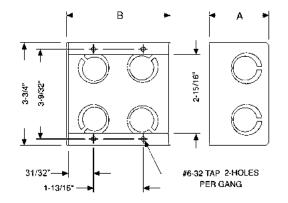
CONCRETE RINGS AND MASONRY BOXES

STEEL CONCRETE RINGS



KNOCKOUT	DIMENSIONS		
SIZE	A	В	
1/2" & 3/4"	1/2"	3/4"	
3/4" & 1"	3/4"	1"	

STEEL MASONRY BOXES



OAT #	DIMENSIONS		
CAT. #	A (INSIDE)	В	
688	2-1/2"	1-15/16"	
690	2-1/2"	1-31/32"	
691	2-1/2"	3-25/32"	
692	2-1/2"	5-19/32"	
693	2-1/2"	7-13/32"	
694	2-1/2"	9-7/32"	
960	2-1/2"	11-1/32"	
689	3-1/2"	5-19/32"	
695	3-1/2"	1-31/32"	
8695	3-1/2"	1-31/32"	
696	3-1/2"	3-25/32"	
697	3-1/2"	5-19/32"	
698	3-1/2"	7-13/32"	
699	3-1/2"	9-7/32"	
965	3-1/2"	11-1/32"	

